

## Efficient Black-box Checking of Snapshot Isolation in Databases

Kaile Huang State Key Laboratory for Novel Software Technology Nanjing University dg21330016@smail.nju.edu.cn

Hengfeng Wei<sup>†</sup>
State Key Laboratory for Novel
Software Technology
Nanjing University
hfwei@nju.edu.cn

Si Liu\* ETH Zurich si.liu@inf.ethz.ch

David Basin ETH Zurich basin@inf.ethz.ch Zhenge Chen State Key Laboratory for Novel Software Technology Nanjing University 191250013@smail.nju.edu.cn

> Haixiang Li Tencent Inc. blueseali@tencent.com

Anqun Pan Tencent Inc. aaronpan@tencent.com

#### **ABSTRACT**

Snapshot isolation (SI) is a prevalent weak isolation level that avoids the performance penalty imposed by serializability and simultaneously prevents various undesired data anomalies. Nevertheless, SI anomalies have recently been found in production cloud databases that claim to provide the SI guarantee. Given the complex and often unavailable internals of such databases, a black-box SI checker is highly desirable.

In this paper we present PolySI, a black-box checker that efficiently checks SI and provides understandable counterexamples upon detecting violations. PolySI builds on a characterization of SI using generalized polygraphs (GPs), for which we establish its soundness and completeness. PolySI employs an SMT solver and also accelerates SMT solving by utilizing a compact constraint encoding of GPs and domain-specific optimizations for pruning constraints. As our extensive assessment demonstrates, PolySI successfully reproduces all of 2477 known SI anomalies, detects novel SI violations in three production cloud databases, identifies their causes, outperforms the state-of-the-art black-box checkers under a wide range of workloads, and can scale up to large workloads.

#### **PVLDB Reference Format:**

Kaile Huang, Si Liu, Zhenge Chen, Hengfeng Wei, David Basin, Haixiang Li, and Anqun Pan. Efficient Black-box Checking of Snapshot Isolation in Databases. PVLDB, 16(6): 1264 - 1276, 2023.

doi:10.14778/3583140.3583145

#### **PVLDB Artifact Availability:**

The source code, data, and/or other artifacts have been made available at https://github.com/hengxin/PolySI-PVLDB2023-Artifacts.

Proceedings of the VLDB Endowment, Vol. 16, No. 6 ISSN 2150-8097. doi:10.14778/3583140.3583145

#### 1 INTRODUCTION

Database systems are an essential building block of many software systems and applications. Transactional access to databases simplifies concurrent programming by providing an abstraction for executing concurrent computations on shared data in isolation [5]. The gold-standard isolation level, *serializability* (SER) [32], ensures that all transactions appear to execute serially, one after another. However, providing SER, especially in geo-replicated environments like modern cloud databases, is computationally expensive [2, 30].

Many databases provide weaker guarantees for transactions that balance the trade-off between data consistency and system performance. *Snapshot isolation* (SI) [4] is one of the prevalent weaker isolation levels used in practice, which avoids the performance penalty imposed by SER and simultaneously prevents undesired data anomalies such as fractured reads, causality violations, and lost updates [10]. In addition to classic centralized databases such as Microsoft SQL Server [36] and Oracle Database [17], SI is supported by numerous *production cloud* database systems like Google's Percolator [33], MongoDB [31], TiDB [42], YugabyteDB [46], Galera [12], and Dgraph [19].

Unfortunately, as recently reported in [27, 40, 41], data anomalies have been found in several production cloud databases that claim to provide SI.<sup>1</sup> This raises the question of whether such databases actually deliver the promised SI guarantee in practice. Given that their internals (e.g., source code) are often unavailable to outsiders or are hard to digest, a black-box SI checker is highly desirable.

A natural question then is "What should an ideal black-box SI checker look like?" The SIEGE principle [27] has already provided a strong baseline: an ideal checker should be *sound* (return no false positives), *informative* (report understandable counterexamples), *effective* (detect violations in real-world databases), *general* (compatible with different patterns of transactions), and *efficient* (add modest checking time even for highly concurrent workloads). Additionally, (i) we expect an ideal checker to be *complete*, thus

<sup>\*</sup>Joint first author.

<sup>†</sup>Corresponding author who is also with Software Institute, Nanjing University. This work is licensed under the Creative Commons BY-NC-ND 4.0 International License. Visit https://creativecommons.org/licenses/by-nc-nd/4.0/ to view a copy of this license. For any use beyond those covered by this license, obtain permission by emailing info@vldb.org. Copyright is held by the owner/author(s). Publication rights licensed to the VLDB Endowment.

<sup>&</sup>lt;sup>1</sup>These anomalies, which we are also concerned with in this paper, are isolation violations purely in *database engines*. They may be tolerated by end users or higher-level applications, depending on their business logic [20, 44].

missing no violations; and (ii) we augment the *generality* criterion by requiring the checker to be compatible not only with general (read-only, write-only, and read-write) transaction workloads but also with standard key-value/SQL APIs. We call this extended principle SIEGE+.

None of the existing SI checkers, to the best of our knowledge, satisfies SIEGE+ (see Section 7 for the detailed comparison). For example, dbcop [6] is incomplete, incurs exponentially increasing overhead under higher concurrency (Section 5.4), and does not return counterexamples upon finding a violation; Elle [27] relies on specific database APIs such as lists and the (internal) timestamps of transactions to infer isolation anomalies, and is thus not black-box.

The PolySI Checker. We present PolySI, a novel, black-box SI checker designed to achieve all the SIEGE+ criteria. PolySI builds on three key ideas in response to three major challenges.

First, despite previous attempts to characterize SI [1, 4, 45], its semantics is usually explained in terms of low-level implementation choices invisible to the database outsiders. Consequently, one must *guess* the dependencies (aka uncertain/unknown dependencies) between client-observable data, for example, which of two writes was first recorded in the database.

We introduce a novel dependency graph, called the *generalized* polygraph (GP), based on which we present a new sound and complete characterization of SI. There are two main advantages of a GP: (i) it naturally models the guesses by capturing all possible dependencies between transactions in a single compact data structure; and (ii) it accelerates of SMT solving by compacting constraints (see below) as demonstrated by our experiments.

Second, there have been recent advances in SAT and SMT solving for checking *graph properties*, such as the MonoSAT solver [3] and its successful application to the black-box checking of SER [38]. The idea is to *search* for an acyclic graph where the nodes are transactions in the history<sup>2</sup> and the edges meet certain constraints. We show that SMT techniques can also be applied to build an effective SI checker. This application is nontrivial as a brute-force approach would be inefficient due to the high computational complexity of checking SI [6]: the problem is NP-complete in general and  $O(n^c)$  with c (resp. n) a fixed, yet in practice large, number of clients (resp. transactions), even for a single transaction history. In fact, checking SI is known to be asymptomatically more complex than checking SER [6]. In the context of SMT solving over graphs, SI leads to a much larger search space due to its specific anomaly patterns [10] while checking SER simply requires finding a cycle.

Thanks to our GP-based characterization of SI, we leverage its compact encoding of constraints on transaction dependencies to accelerate MonoSAT solving. Moreover, we develop domain-specific optimizations that further prune constraints, thereby reducing the search space. For example, PolySI prunes a constraint if an associated uncertain dependency would result in an SI violation with known dependencies.

Finally, although MonoSAT outputs cycles upon detecting a violation, they are still *uninformative* with respect to understanding how the violation actually occurred. Locating the actual causes of violations would facilitate debugging and repairing the defective implementations. For example, if an SI checker were to identify a *lost update* anomaly from the returned counterexample, developers could then focus on investigating the write-write conflict resolution mechanism. Hence, we design and integrate into PolySI a novel interpretation algorithm that explains the counterexamples returned by MonoSAT. More specifically, PolySI (i) recovers the violating scenario by bringing back any potentially involved transactions and dependencies eliminated during pruning and solving and (ii) finalizes the core participants to highlight the violation cause.

Main Contributions. In summary, we provide:

- a new GP-based characterization of SI that both facilitates the modeling of uncertain transaction dependencies inherent to black-box testing and also enables the acceleration of constraint solving (Section 3);
- (2) a sound and complete GP-based checking algorithm for SI with domain-specific optimizations for pruning constraints (Section 4);
- the PolySI tool comprising both our new checking algorithm and the interpretation algorithm for debugging; and
- (4) an extensive assessment of PolySI that demonstrates its fulfilment of SIEGE+ (Section 5). In particular, PolySI successfully reproduces all 2477 known SI anomalies, detects novel SI violations in three production cloud databases, identifies their causes, outperforms the state-of-the-art black-box checkers under a wide range of workloads, and scales up to large workloads.

#### 2 PRELIMINARIES

#### 2.1 Snapshot Isolation in a Nutshell

Snapshot isolation (SI) [4] is one of the most prominent weaker isolation levels that modern (cloud) databases provide to avoid the performance penalty imposed by serializability (SER). SI sits inbetween transactional causal consistency [29] and SER, and is not comparable to repeatable read [1].

A transaction with SI always reads from a snapshot that reflects a single commit ordering of transactions and is allowed to commit if no concurrent transaction has updated the data that it intends to write. SI prevents various undesired data anomalies such as fractured reads, causality violations, lost updates, and long fork [4, 10]. The following examples illustrate two kinds of anomalies disallowed by SI. As we will see in Section 5, both anomalies have been detected by our PolySI checker in production cloud databases.

*Example 1 (Causality Violation).* Alice posts a photo of her birthday party. Bob writes a comment to her post. Later, Carol sees Bob's comment but not Alice's post.

*Example 2 (Lost Update).* Dan and Emma share a banking account with 10 dollars. Both simultaneously deposit 50 dollars. The resulting balance is 60, instead of 110, as one of the deposits is lost.

In this paper we focus on the common *strong session* variant of SI [10, 18], which additionally requires a transaction to observe all the effects of the preceding transactions in the same *session* [39]. Many production databases, including DGraph [19], Galera [12], and CockroachDB [13], provide this isolation level in practice.

 $<sup>^2\</sup>mathrm{A}$  history collected from a system execution records the transactional requests to and responses from the database. See Section 2.2 for its formal definition.

Table 1: Notation

Category	Notation	Meaning	
	Key	set of keys	
KV Store	Val	set of values	
	Ор	set of operations	
Relations	R?	reflexive closure of R	
	R <sup>+</sup>	transitive closure of $R$	
	R; S	composition of $R$ with $S$	
Dependency	SO, WR, WW, RW	dependency relations/edges	
Graph	G = (V, E, C)	(generalized) polygraph	
	$V_G, E_G, C_G$	components of G	
	$G _F$	digraph with set $F$ of edges	
Algorithm	$\mathcal{H} = (\mathcal{T}, SO)$	history to check	
	I	SI induced graph	
	BV	set of Boolean variables	
	CL	set of clauses	

#### **Snapshot Isolation: Formal Definition**

We recall the formalization of SI over dependency graphs, which serves as the theoretical foundation of PolySI. The following account is standard, see for example [10], and Table 1 summarizes the notation used throughout the paper.

We consider a distributed key-value store managing a set of keys Key =  $\{x, y, z, \dots\}$ , which are associated with values from a set Val.<sup>3</sup> We denote by Op the set of possible read or write operations on keys: Op =  $\{R_t(x, v), W_t(x, v) \mid t \in Opld, x \in Key, v \in Val\},\$ where OpId is the set of operation identifiers. We omit operation identifiers when they are unimportant.

2.2.1 Relations, Orderings, Graphs, and Logics. A binary relation R over a given set A is a subset of  $A \times A$ , i.e.,  $R \subseteq A \times A$ . For  $a, b \in A$ , we use  $(a,b) \in R$  and  $a \xrightarrow{R} b$  interchangeably. We use R? and  $R^+$  to denote the reflexive closure and the transitive closure of R, respectively. A relation  $R \subseteq A \times A$  is acyclic if  $R^+ \cap I_A = \emptyset$ , where  $I_A \triangleq \{(a, a) \mid a \in A\}$  is the identity relation on A. Given two binary relations R and S over the set A, we define their composition as  $R: S = \{(a,c) \mid \exists b \in A: a \xrightarrow{R} b \xrightarrow{S} c\}$ . A strict partial order is an irreflexive and transitive relation. A strict total order is a relation that is a strict partial order and total.

For a directed labeled graph G = (V, E), we use  $V_G$  and  $E_G$  to denote the set of vertices and edges in G, respectively. For a set Fof edges,  $G|_F$  denotes the directed labeled graph that has the set Vof vertices and the set *F* of edges.

In logical formulas, we write \_ for irrelevant parts that are implicitly existentially quantified. We use ∃! to mean "unique existence."

#### 2.2.2 Transactions and Histories.

*Definition 3.* A *transaction* is a pair (O, po), where  $O \subseteq Op$  is a finite, non-empty set of operations and po  $\subseteq O \times O$  is a strict total order called the *program order*.

For a transaction T, we let  $T \vdash W(x, v)$  if T writes to x and the last value written is v, and  $T \vdash R(x, v)$  if T reads from x before writing to it and  $\nu$  is the value returned by the first such read. We also use WriteTx<sub>x</sub> =  $\{T \mid T \vdash W(x, \_)\}$ .

Clients interact with the store by issuing transactions during sessions. We use a history to record the client-visible results of such interactions. For conciseness, we consider only committed transactions in the formalism [10]; see further discussions in Section 4.5.

*Definition 4.* A **history** is a pair  $\mathcal{H} = (\mathcal{T}, SO)$ , where  $\mathcal{T}$  is a set of transactions with disjoint sets of operations and the session *order* SO  $\subseteq \mathcal{T} \times \mathcal{T}$  is the union of strict total orders on disjoint sets of  $\mathcal{T}$ , which correspond to transactions in different sessions.

2.2.3 Dependency Graph-based Characterization of SI. A dependency graph extends a history with three relations (or typed edges, in terms of graphs): WR, WW, and RW, representing three kinds of dependencies between transactions in this history [10]. The WR relation associates a transaction that reads some value with the one that writes this value. The WW relation stipulates a strict total order (aka the version order [1]) among the transactions on the same key. The RW relation is derived from WR and WW, relating a transaction that reads some value to the one that overwrites this value, in terms of the version orders specified by the WW relation.

Definition 5. A **dependency graph** is a tuple G = (T, SO, WR,WW, RW), where  $(\mathcal{T}, SO)$  is a history and

- (1) WR : Key  $\rightarrow 2^{\mathcal{T} \times \mathcal{T}}$  is such that
- $\forall x \in \text{Key. } \forall S \in \mathcal{T}. \ S \vdash R(x, \_) \Longrightarrow \exists ! T \in \mathcal{T}. \ T \xrightarrow{WR(x)} S$   $\forall x \in \text{Key. } \forall T, S \in \mathcal{T}. \ T \xrightarrow{WR(x)} S \Longrightarrow T \neq S \land \exists v \in Val. \ T \vdash W(x, v) \land S \vdash R(x, v).$ (2) WW:  $\text{Key} \to 2^{\mathcal{T} \times \mathcal{T}}$  is such that for every  $x \in \text{Key, } WW(x)$  is
- a strict total order on the set WriteTx $_x$ ;
- (3) RW : Key  $\to 2^{\mathcal{T} \times \mathcal{T}}$  is such that  $\forall T, S \in \mathcal{T}$ .  $\forall x \in \text{Key. } T \xrightarrow{\text{RW}(x)} S \iff T \neq S \land \exists T' \in \mathcal{T}$ .  $T' \xrightarrow{\text{WR}(x)} T \land T' \xrightarrow{\text{WW}(x)} S$ .

We denote a component of  $\mathcal{G}$ , such as WW, by WW $_{\mathcal{G}}$ . We write  $T \xrightarrow{R} S$  when the key x in  $T \xrightarrow{R(x)} S$  is irrelevant or the context is clear, where  $R \in \{WR, WW, RW\}$ .

Intuitively, a history satisfies SI if and only if it can be extended to a dependency graph that contains only cycles (if any) with at least two adjacent RW edges. Formally,

THEOREM 6 (DEPENDENCY GRAPH-BASED CHARACTERIZATION OF SI (THEOREM 4.1 OF [10])). For a history  $\mathcal{H} = (\mathcal{T}, SO)$ ,

$$\begin{split} \mathcal{H} \models \text{SI} &\iff \mathcal{H} \models \text{Int} \; \land \\ &\exists \text{WR}, \text{WW}, \text{RW}. \; \mathcal{G} = (\mathcal{H}, \text{WR}, \text{WW}, \text{RW}) \; \land \\ &\qquad \qquad (((\text{SO}_{\mathcal{G}} \cup \text{WR}_{\mathcal{G}} \cup \text{WW}_{\mathcal{G}}) \; ; \; \text{RW}_{\mathcal{G}}?) \; \text{ is acyclic}). \end{split}$$

The internal consistency axiom INT ensures that, within a transaction, a read from a key returns the same value as the last write to or read from this key in the transaction.

### The SI Checking Problem

Definition 7. The **SI checking problem** is the decision problem of determining whether a given history  $\mathcal{H}$  satisfies SI, i.e., is  $\mathcal{H} \models SI$ ?

We take the common "UniqueValue" assumption on histories [1, 6, 8, 15, 38]: for each key, every write to the key assigns a unique

<sup>&</sup>lt;sup>3</sup>We discuss how to support SQL queries in Section 6. However, we do not support predicates in this work.

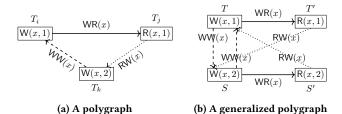


Figure 1: Examples of polygraphs and generalized polygraphs. The WR, WW, and RW relations are represented by solid, dashed, and dotted arrows, respectively.

value. For database testing, we can produce such histories by ensuring the uniqueness of the values written on the client side (or workload generator) using, e.g., the client identifier and local counter. Under this assumption, each read can be associated with the transaction that issues the corresponding write [10].

Theorem 6 provides a brute-force approach to the SI checking problem: enumerate all possible WW relations and check whether any of them results in a dependency graph that contains only cycles with at least two adjacent RW edges. This approach is, however, prohibitively expensive.

#### 2.4 Polygraphs

A dependency graph extending a history represents *one* possibility for the dependencies between transactions in this history. To capture *all* possible dependencies between transactions in a single structure, we rely on polygraphs [32]. Intuitively, a polygraph can be viewed as a family of dependency graphs.

Definition 8. A **polygraph** G = (V, E, C) associated with a history  $\mathcal{H} = (\mathcal{T}, SO)$  is a directed labeled graph (V, E) called the *known graph*, together with a set C of *constraints* such that

- V corresponds to all transactions in the history  $\mathcal{H}$ ;
- $E = \{(T, S, SO) \mid T \xrightarrow{SO} S\} \cup \{(T, S, WR) \mid T \xrightarrow{WR} S\}$ , where SO and WR, when used as the third component of an edge, are edge labels (i.e., types); and
- $C = \{ \langle (T_k, T_i, WW), (T_j, T_k, RW) \rangle \mid (T_i \xrightarrow{WR(x)} T_j) \land T_k \in WriteTx_x \land T_k \neq T_i \land T_k \neq T_j \}.$

As shown in Figure 1a, for a pair of transactions  $T_i$  and  $T_j$  such that  $T_i \xrightarrow{\mathsf{WR}(x)} T_j$  and a transaction  $T_k$  that writes x, the constraint  $\langle (T_k, T_i, \mathsf{WW}), (T_j, T_k, \mathsf{RW}) \rangle$  captures the unknown dependencies that "either  $T_k$  happened before  $T_i$  or  $T_k$  happened after  $T_j$ ."

# 3 CHARACTERIZING SI USING GENERALIZED POLYGRAPHS

In this section we introduce generalized polygraphs with generalized constraints and use them to characterize SI. By compacting multiple constraints together, generalized constraints lead to a compact encoding which in turn helps accelerate the solving process (see Section 5.4.3).

#### 3.1 Generalized Polygraphs

In a polygraph, a constraint involves only a single pair of transactions related by WR, like  $T_i$  and  $T_j$  on x in Figure 1a. Thus, several constraints are needed when there are multiple transactions reading the value of x from  $T_i$ . To *compact* these constraints, we introduce *generalized polygraphs* with generalized constraints.

Definition 9. A generalized polygraph G = (V, E, C) associated with a history  $\mathcal{H} = (\mathcal{T}, SO)$  is a directed labeled graph (V, E) called the known graph, together with a set C of generalized constraints such that

- V corresponds to all transactions in the history  $\mathcal{H}$ ;
- E ⊆ V × V × L is a set of edges with labels (i.e., types) from L = {SO, WR, WW, RW}; and
- $C = \{ \langle either \triangleq \{(T, S, WW)\} \cup \bigcup_{T' \in WR(x)(T)} \{(T', S, RW)\},$ or  $\triangleq \{(S, T, WW)\} \cup \bigcup_{S' \in WR(x)(S)} \{(S', T, RW)\} \rangle \mid T \in WriteTx_X \land S \in WriteTx_X \land T \neq S \}.$

A generalized constraint is a pair of sets of edges of the form  $\langle either, or \rangle$ . The either part handles the possibility of T being ordered before S via a WW edge. This forces each transaction T' that reads the value of x from T to be ordered before S via an RW edge. Symmetrically, the or part handles the possibility of S being ordered before T via a WW edge. This forces each transaction S' that reads the value of S from S to be ordered before T via an RW edge.

Example 10 (Generalized Polygraphs vs. Polygraphs). In Figure 1b, both the transactions T and S write to x, and T' and S' read the values of x from T and S, respectively. The possible dependencies between these transactions can be expressed as a single generalized constraint  $\langle \{(T, S, WW), (T', S, RW)\}, \{(S, T, WW), (S', T, RW)\} \rangle$ , which corresponds to two constraints:  $\langle (T, S, WW), (S', T, RW) \rangle$  and  $\langle (S, T, WW), (T', S, RW) \rangle$ .

Note that a generalized polygraph may contain edges of any type in E such that a "pruned" generalized polygraph (Section 4.3) is still a generalized polygraph. For a generalized polygraph G=(V,E,C) and a label  $L\in\mathcal{L}$ , we use  $V_G,E_G,C_G$ , and  $L_G$  to denote the set V of vertices, the set E of known edges, the set C of constraints, and the set of known edges with label L in E, respectively. For a generalized polygraph G=(V,E,C) and a set E of edges, we use E0 for edges. For any two subsets E1, we define their composition as E2, E3, where E4, E6, E7, E8, where E8, we use generalized polygraphs, but sometimes we still refer to them as polygraphs.

#### 3.2 Characterizing SI

According to Theorem 6, we are interested in the *induced* graph of a generalized polygraph G, obtained by composing the edges of G according to the rule ((SO  $\cup$  WR  $\cup$  WW); RW?).

*Definition 11.* The *induced SI graph* of a polygraph G = (V, E, C) is the graph  $G' = (V, E, C, \mathcal{R})$ , where  $\mathcal{R} = (SO \cup WR \cup WW)$ ; RW? is the induce rule.

The concept of *compatible* graphs gives a meaning to polygraphs and their induced SI graphs. A graph is compatible with a polygraph when it resolves of the constraints of the polygraph. Thus, a polygraph corresponds to a family of its compatible graphs.

Definition 12. A directed labeled graph G' = (V', E') is **compatible** with a generalized polygraph G = (V, E, C) if

- V' = V;
- $E' \supseteq E$ ; and
- $\forall \langle either, or \rangle \in C$ .  $(either \subseteq E' \land or \cap E' = \emptyset) \lor (or \subseteq E' \land either \cap E' = \emptyset)$ .

By applying the induce rule  $\mathcal{R}$  to a compatible graph of a polygraph, we obtain a compatible graph with the induced SI graph of this polygraph.

Definition 13. Let G' = (V', E') be a compatible graph with a polygraph G. Then  $G'|_{(SO_{G'} \cup WR_{G'} \cup WW_{G'})}$ ;  $RW_{G'}$ ? is a **compatible graph with the induced SI graph** of G.

Example 14 (Compatible Graphs). There are two compatible graphs with the generalized polygraph of Figure 1b: one is with the edge set  $\{(T, T', WR), (S, S', WR), (T, S, WW), (T', S, RW)\}$ , and the other is with  $\{(T, T', WR), (S, S', WR), (S, T, WW), (S', T, RW)\}$ .

Accordingly, there are also two compatible graphs with the induced SI graph of the polygraph of Figure 1b: one is with the edge set  $\{(T,T',WR),(S,S',WR),(T,S,WW),(T,S,WR;RW)\}$ . The edge (T,S,WR;RW) is obtained from (T,T',WR); (T',S,RW). It is identical to (T,S,WW) if the edge types are ignored. The other is with  $\{(T,T',WR),(S,S',WR),(S,T,WW),(S,T,WR;RW)\}$ . Similarly, (S,T,WR;RW) is identical to (S,T,WW) if the edge types are ignored.

We are concerned with the acyclicity of polygraphs and their induced SI graphs.

Definition 15. An induced SI graph is **acyclic** if there exists an acyclic compatible graph with it, when the edge types are ignored. A polygraph is **SI-acyclic** if its induced SI graph is acyclic.

Finally, we present the generalized polygraph-based characterization of SI. Its proof is given in [22, Appendix B]. The key lies in the correspondence between compatible graphs of polygraphs and dependency graphs.

Theorem 16 (Generalized Polygraph-based Characterization of SI). A history  $\mathcal H$  satisfies SI if and only if  $\mathcal H \models \text{Int}$  and the generalized polygraph of  $\mathcal H$  is SI-acyclic.

#### 4 CHECKING ALGORITHM FOR SI

Given a history  $\mathcal{H}$ , PolySI encodes the induced SI graph of the generalized polygraph of  $\mathcal{H}$  into an SAT formula and utilizes the MonoSAT solver [3] to test its acyclicity. We choose MonoSAT mainly because, compared to conventional SMT solvers such as Z3, it is more efficient in checking graph properties [3].

The main challenge is that the size (measured as the number of variables and clauses) of the resulting SAT formula may be too large for MonoSAT to solve in reasonable time. Hence, PolySI prunes constraints of the generalized polygraph of  $\mathcal H$  before encoding. As we will see in Section 5.4, this pruning is crucial to PolySI's high performance. Additionally, solving is accelerated by using, instead

of the original polygraphs, generalized polygraphs with compact generalized constraints.

#### 4.1 Overview

The procedure CheckSI (line 1 of Algorithm 1) describes the checking algorithm's structure. First, if  ${\mathcal H}$  does not satisfy the Int axiom, the checking algorithm terminates and returns false (line 2; see Section 4.5 for the predicates AbortedReads and IntermediateReads). Otherwise, the algorithm proceeds with the following three steps:

- construct the generalized polygraph G of  $\mathcal{H}$  (lines 4 and 5);
- prune constraints in the polygraph *G* (line 6); and
- encode the induced SI graph, denoted *I*, of *G* after pruning into an SAT formula (line 8), and call MonoSAT to test whether *I* is acyclic (line 9).

Algorithm 1 depicts the core procedures of pruning and encoding. The remaining procedures are given in [22, Appendix A].

Before diving into details, we illustrate our algorithm using the example history in Figure 2a, which exemplifies the well-known "long fork" anomaly in SI [10, 37]. Specifically, transaction  $T_0$  writes to both keys x and y. Transactions  $T_1$  and  $T_2$  concurrently write to x and y, respectively. Transaction  $T_3$  sees the write by  $T_1$ , but not the write by  $T_2$ , while  $T_4$  sees the write by  $T_2$ , but not the write by  $T_1$ . The session committing  $T_0$  then issues  $T_2$  to update  $T_2$ .

*Pruning Constraints.* To check whether this history satisfies SI, we must determine the order between  $T_0$ ,  $T_1$ , and  $T_5$  (on x) and the order between  $T_0$  and  $T_2$  (on y). Consider first the constraint on the order between  $T_0$  and  $T_5$  shown in Figure 2b. Due to  $T_0 \xrightarrow{SO} T_5$ , the  $T_5 \xrightarrow{WW(x)} T_0$  case would introduce an undesired cycle. Therefore, this case can be safely pruned and the other case of  $T_0 \xrightarrow{WW(x)} T_5$ , along with the edge  $T_4 \xrightarrow{RW(x)} T_5$ , become known.

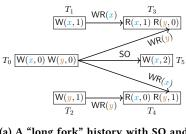
Figure 2c shows the constraint on the order between  $T_0$  and  $T_1$ :  $\langle either = \{(T_1, T_0, WW), (T_3, T_0, RW)\}, or = \{(T_0, T_1, WW), (T_4, T_1, RW)\} \rangle$ . Consider first the either case. Note that the edge  $T_3 \xrightarrow{RW(x)} T_0$  is in an undesired cycle  $T_3 \xrightarrow{RW(x)} T_0 \xrightarrow{WR(y)} T_3$ , which contains only a single RW edges. Hence, the either case could be safely pruned, without SAT encoding and solving. Conversely, the or case does not introduce undesired cycles. Thus, the edges in the or case become known before SAT encoding and solving.

Similarly, the *either* case of the constraint on the order between  $T_0$  and  $T_2$ , namely  $\langle either = \{(T_2, T_0, WW), (T_4, T_0, RW)\}, or = \{(T_0, T_2, WW), (T_4, T_2, RW)\} \rangle$ , could be safely pruned (not shown in Figure 2d), and the edges in the or case become known.

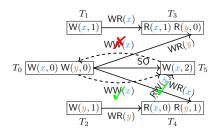
*SAT Encoding.* The order between  $T_1$  and  $T_5$  is still uncertain after pruning in Figure 2d. We encode the constraint  $\langle either = \{(T_1, T_5, WW), (T_3, T_5, RW)\}, or = \{(T_5, T_1, WW)\}\rangle$  on the order as a SAT formula

$$(BV_{1,5} \wedge BV_{3,5} \wedge \neg BV_{5,1}) \vee (BV_{5,1} \wedge \neg BV_{1,5} \wedge \neg BV_{3,5}),$$

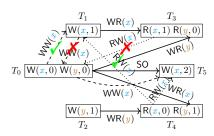
where  $\mathsf{BV}_{i,j}$  is a Boolean variable indicating the existence of the edge from  $T_i$  to  $T_j$  in the pruned polygraph. We then encode the induced SI graph, denoted I. Since  $T_2 \xrightarrow{\mathsf{WR}(y)} T_4 \xrightarrow{\mathsf{RW}(x)} T_5$ , we have  $\mathsf{BV}_{2,5}^I = \mathsf{BV}_{2,4} \wedge \mathsf{BV}_{4,5}$ , where  $\mathsf{BV}_{i,j}^I$  is a Boolean variable



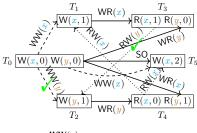
(a) A "long fork" history with SO and WR edges.  $T_0$  and  $T_5$  are on the same session.

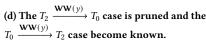


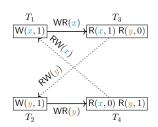
(b) The  $T_5 \xrightarrow{\mathbf{WW}(x)} T_0$  case is pruned due to the cycle  $T_0 \xrightarrow{\mathbf{SO}} T_5 \xrightarrow{\mathbf{WR}(x)} T_0$ .



(c) The  $T_1 \xrightarrow{\mathbf{WW}(x)} T_0$  case is pruned due to the cycle  $T_3 \xrightarrow{\mathbf{RW}(x)} T_0 \xrightarrow{\mathbf{WR}(y)} T_3$ .







(e) The undesired and violating cycle found by MonoSAT.

Figure 2: The "long fork" anomaly: an illustrating example of PolySI.

indicating the existence of the edge from  $T_i$  to  $T_j$  in I. Similarly, we have  $\mathsf{BV}_{1,2}^I = \mathsf{BV}_{1,3} \land \mathsf{BV}_{3,2}$  and  $\mathsf{BV}_{2,1}^I = \mathsf{BV}_{2,4} \land \mathsf{BV}_{4,1}$ . In contrast, since it is possible that  $T_3 \xrightarrow{\mathsf{RW}(x)} T_5$ , we have  $\mathsf{BV}_{1,5}^I = \mathsf{BV}_{1,3} \land \mathsf{BV}_{3,5}$ .

*MonoSAT Solving.* Finally, we feed the SAT formula to MonoSAT for an acyclicity test of the graph *I*. MonoSAT successfully finds an undesired cycle  $T_1 \xrightarrow{\mathsf{WR}(x)} T_3 \xrightarrow{\mathsf{RW}(y)} T_2 \xrightarrow{\mathsf{WR}(y)} T_4 \xrightarrow{\mathsf{RW}(x)} T_1$ , which contains two *non-adjacent* RW edges; see Figure 2e. Therefore, this history violates SI.

#### 4.2 Constructing the Generalized Polygraph

We construct the generalized polygraph G of the history  $\mathcal{H}$  in two steps. First, we create the known graph of G by adding the known edges of types SO and WR to  $E_G$ . Second, we generate the generalized constraints of G on possible dependencies between transactions. Specifically, for each key x and each pair of transactions T and S that both write x, we generate a generalized constraint of the form  $\langle either, or \rangle$  according to Definition 9.

#### 4.3 Pruning Constraints

To accelerate MonoSAT solving, we prune as many constraints as possible before SAT encoding (line 10). A constraint can be pruned if either of its two possibilities, represented by *either* or *or*, cannot happen, i.e., adding the edges in one of the two possibilities would create a cycle in the reduced SI graph. If neither of the two possibilities in a constraint can happen, PolySI immediately returns False. This process is repeated until no more constraints can be pruned (line 31).

In each iteration, we first construct the *currently known part* of the induced SI graph, denoted KI, of G. To do this, we define two auxiliary graphs, namely  $Dep \leftarrow G|_{SO_G \cup WR_G \cup WW_G}$  and  $AntiDep \leftarrow G|_{RW_G}$ . By Definition 13, KI is  $Dep \cup (Dep$ ; AntiDep) (line 14). Then, we compute the reachability relation of KI. Next, for each constraint cons of the form  $\langle either, or \rangle$ , we check if either or or would create cycles in KI (line 16). Consider an edge (from, to, type) in either (line 17). By construction, it must be of type WW or RW. Note that KI does not contain any RW edges by definition. Therefore, an RW edge from from to to, together with a path from to to from in KI, does not necessarily create a cycle in KI. This fails the simple reachability-based strategy used in Cobra [38].

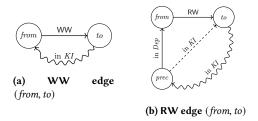


Figure 3: Two cases for pruning constraints.

Suppose first that (*from*, *to*) is a WW edge; see Figure 3a. If there is already a path from *to* to *from* in *KI* (line 19), adding the WW edge would create a cycle in *KI*. Thus, we can prune the constraint *cons* and the edges in the other possibility *or* become known.

Now suppose that (*from*, *to*) is an RW edge; see Figure 3b. We check if there is a path in *KI* from *to* to any immediate predecessor *prec* of *from* in *Dep* (line 24). If there is a path, adding this RW edge

```
Algorithm 1 The PolySI algorithm for checking SI
```

```
1: procedure CheckSI(H)
           if \mathcal{H} \not\models \text{Int} \lor \text{AbortedReads} \lor \text{IntermediateReads}
 2:
 3:
                 return false
            CreateKnownGraph(\mathcal{H})
                                                                                       ▶ see [22, Appendix A]
 5:
                                                                                       ▶ see [22, Appendix A]
           GenerateConstraints(\mathcal{H})
            if ¬PruneConstraints()
 6
 7:
                 return false
 8:
           SAT-ENCODE()
           return MonoSAT-Solve()
                                                                                       ▶ see [22, Appendix A]
10: procedure PruneConstraints()
11:
           repeat
12:
                 Dep \leftarrow G|_{SO_G \cup WR_G \cup WW_G}
                 \widehat{AntiDep} \leftarrow \widehat{G}|_{\mathsf{RW}_G}
13:
                 KI \leftarrow Dep \cup (Dep ; AntiDep)
14:
                 reachability \leftarrow Reachability(KI)
15:
                                                                                        ▶ using Floyd-Warshall
      algorithm [14]
                 for all cons \leftarrow \langle either, or \rangle \in C_G
16:
                       for all (from, to, type) \in either
17:
                                                                               ▶ for the "either" possibility
18:
                            if type = WW
                                  \mathbf{if} (to, from) \in reachability
19:
                                       C_G \leftarrow C_G \setminus \{cons\}
20:
                                       E_G \leftarrow E_G \cup or
21:
                                       break the "for all (from, to, type) ∈ either" loop
22:
23:
                                                                                                       \triangleright type = RW
24:
                                  for all prec \in V_{Dep} such that (prec, from, \_) \in E_{Dep}
25:
                                       if (to, prec) ∈ reachability
26:
                                             C_G \leftarrow C_G \setminus \{cons\}
                                             E_G \leftarrow E_G \cup or
27:
28:
                                             break the "for all (from, to, type) \in either" loop
29:
                       for all (from, to, type) \in or
                                                                                     ▶ for the "or" possibility
                            the same with the "either" possibility except that it returns False
30:
                            if both either and or possibilities for a constraint are pruned
           until C_G remains unchanged
31:
32:
           return True
33: procedure SAT-Encode()
34:
           for all v_i, v_j \in V_G such that i \neq j
                 \mathsf{BV} \leftarrow \mathsf{BV} \cup \{\mathsf{BV}_{i,j}, \mathsf{BV}_{i,j}^I\}
35:
           for all (v_i, v_j) \in E_G
36:
                                                                          ▶ encode the known graph of G
                 \mathsf{CL} \leftarrow \mathsf{CL} \cup \{\mathsf{BV}_{i,j} = \mathsf{True}\}
37:
           for all \langle either, or \rangle \in C_G
38:
                                                                             ▶ encode the constraints of G
                 \mathsf{CL} \ \leftarrow \ \mathsf{CL} \ \cup \ \left\{ \left( \bigwedge_{(v_i,v_j,\_) \in \mathit{either}} \mathsf{BV}_{i,j} \ \land \ \bigwedge_{(v_i,v_j,\_) \in \mathit{or}} \mathsf{BV}_{i,j} \right) \ \lor \right.
30.
      \left( \bigwedge_{(v_i,v_{j,-}) \in \mathit{or}} \mathsf{BV}_{i,j} \wedge \bigwedge_{(v_i,v_{j,-}) \in \mathit{either}} \neg \mathsf{BV}_{i,j} \right) \right\}
           \begin{array}{l} Dep \leftarrow G |_{SO_G \cup WR_G \cup WW_G} \\ E_{Dep} \leftarrow E_{Dep} \cup \{(\_,\_,WW) \in either \cup or \mid \langle either, or \rangle \in C_G\} \end{array}
40:
41:
           AntiDep \leftarrow G|_{RW_G}
42:
           E_{AntiDep} \leftarrow E_{AntiDep} \cup \{(\_,\_, \mathsf{RW}) \in either \cup or \mid \langle either, or \rangle \in C_G\}
43:
                                                                                          \bigvee_{(v_i,v_k,\_)\in E_{Dep}}\mathsf{BV}_{i,k}\wedge
           CL \leftarrow CL \cup \left\{ BV_{i,j}^{I} = \left( BV_{i,j} \land (v_i, v_{j, \_}) \in E_{Dep} \right) \lor \left( \right) \right\}
                                                                                         (v_k, v_j, ) \in E_{AntiDep}
      BV_{k,j} | v_i, v_j \in V_G 
                                                                         {\blacktriangleright} encode the induced SI graph I
```

would introduce, via composition with the edge from *prec* to *from*, an edge from *prec* to *to* in *KI* (the dashed arrow in Figure 3b). Then, with the path from *to* to *prec*, we obtain a cycle in *KI*.

The pruning process of the *or* possibility is same as that for *either*, except that it returns False if both *either* and *or* possibilities of a constraint are pruned.

Theorem 17 below states that PRUNECONSTRAINTS is correct in that (1) it preserves the SI-(a)cyclicity of polygraphs; and (2) it does not introduce new undesired cycles, which ensures that any violation found in the pruned polygraph using MonoSAT later also exists

in the original polygraph. This is crucial to the informativeness of PolySI. The theorem's proof is given in [22, Appendix B].

Theorem 17 (Correctness of PruneConstraints). Let G and  $G_p$  be the generalized polygraphs before and after PruneConstraints, respectively. Then,

- (1) G is SI-acyclic if and only if PRUNECONSTRAINTS returns True and  $G_D$  is SI-acyclic.
- (2) Suppose that G<sub>p</sub> is not SI-acyclic. Let C be a cycle in a compatible graph with the induced SI graph of G<sub>p</sub>. Then there is a compatible graph with the induced SI graph of G that contains C.

Combining Theorems 16 and 17, we prove PolySI's soundness.

THEOREM 18 (SOUNDNESS OF POLYSI). PolySI is sound, i.e., if PolySI returns False, then the input history indeed violates SI.

#### 4.4 SAT Encoding

In this step we encode the induced SI graph, denoted I, of the pruned polygraph G into an SAT formula (line 33). We use BV and CL to denote the set of Boolean variables and the set of clauses of the SAT formula, respectively. For each pair of vertices  $v_i$  and  $v_j$ , we create two Boolean variables  $\mathsf{BV}_{i,j}$  and  $\mathsf{BV}_{i,j}^I$ : one for the polygraph G, and the other for its induced SI graph I. An edge  $(v_i, v_j)$  is in the compatible graph with I (resp., G) if and only if  $\mathsf{BV}_{i,j}^I$  (resp.,  $\mathsf{BV}_{i,j}$ ) is assigned to True by MonoSAT in testing the acyclicity of I.

We first encode the polygraph G. For each edge  $(v_i, v_j)$  in the known graph of G, we add a clause  $\mathsf{BV}_{i,j} = \mathsf{True}$ . For each constraint  $\langle either, or \rangle$ , the clause  $\left( \begin{tabular}{l} \bigwedge & \mathsf{BV}_{i,j} \land & \bigwedge & \neg \mathsf{BV}_{i,j} \end{tabular} \right) \lor \left( \begin{tabular}{l} \bigwedge & \mathsf{BV}_{i,j} \land & \bigwedge & \neg \mathsf{BV}_{i,j} \end{tabular} \right) \lor \left( \begin{tabular}{l} \bigwedge & \mathsf{BV}_{i,j} \land & \bigwedge & \neg \mathsf{BV}_{i,j} \end{tabular} \right) \lor (v_i, v_{j,-}) \in \mathit{or} \\ \left( v_i, v_{j,-} ) \in \mathit{or} & (v_i, v_{j,-}) \in \mathit{either} \end{tabular} \right)$  expresses that exactly one of  $\mathit{either}$  or  $\mathit{or}$  happens.

We next encode the induced SI graph I of G. The auxiliary graph Dep contains all the known and potential SO, WR, and WW edges of G (lines 40 and 41), while AntiDep contains all the known and potential RW edges of G (lines 42 and 43). The clauses defined on  $\mathsf{BV}^I$  at line 44 state that I is the union of Dep and the composition of Dep with AntiDep.

#### 4.5 Completing the SI Checking

Theorem 6 assumes histories with only committed transactions and considers the WR, WW, and RW relations over transactions rather than read/write operations inside them. This would miss non-cycle anomalies. Hence, for completeness, PolySI also checks whether a history exhibits AbortedReads or IntermediateReads anomalies [1, 27] (line 2):

- Aborted Reads: a committed transaction cannot read a value from an aborted transaction.
- Intermediate Reads: a transaction cannot read a value that was overwritten by the transaction that wrote it.

Note that PolySI's completeness relies on a common assumption about *determinate* transactions [1, 6, 9, 10, 15, 27], i.e., the status of each transaction, whether committed or aborted, is legitimately decided. Indeterminate transactions are inherent to black-box testing: it is difficult for a client to justify the status of a transaction due to the invisibility of system internals. Together with the completeness

of the dependency-graph-based characterization of SI in Theorem 6, we prove PolySI's completeness.

THEOREM 19 (COMPLETENESS OF POLYSI). PolySI is complete with respect to a history that contains only determinate transactions, i.e., if such a history indeed violates SI, then PolySI returns false.

#### 5 EXPERIMENTS

We have presented our SI checking algorithm PolySI and established its *soundness* and *completeness*. In this section, we conduct a comprehensive assessment of PolySI and answer the following questions with respect to the remaining criteria of SIEGE+ (Section 1):

- (1) Effective: Can PolySI find SI violations in production databases?
- (2) *Informative*: Can PolySI provide understandable counterexamples for SI violations?
- (3) Efficient: How efficient is PolySI and its components? Can PolySI outperform the state of the art under various workloads and scale up to large workloads?

Our answer to (1) is twofold (Section 5.2): (i) PolySI successfully reproduces all of 2477 known SI anomalies in production databases; and (ii) we use PolySI to detect novel SI violations in three cloud databases of different kinds: the graph database Dgraph [19], the relational database MariaDB-Galera [12], and YugabyteDB [46] supporting multiple data models. To answer (2) we provide an algorithm that recovers the violating scenario, highlighting the cause of the violation found (Section 5.3). Regarding (3), we (i) show that PolySI outperforms several competitive baselines including the most performant SI and serializability checkers to date; (ii) measure the contributions of its different components and optimizations to the overall performance under both general and specific transaction workloads (Section 5.4); and (iii) demonstrate its scalability for large workloads with one billion keys and one million transactions. Note that we demonstrate PolySI's generality along with the answers to questions (1) and (3).

#### 5.1 Workloads, Benchmarks, and Setup

5.1.1 Workloads and Benchmarks. To evaluate PolySI on general read-only, write-only, and read-write transaction workloads, we have implemented a parametric workload generator. Its parameters are: the number of client sessions (#sess; 20 by default), the number of transactions per session (#txns/sess; 100 by default), the number of read/write operations per transaction (#ops/txn; 15 by default), the percentage of reads (%reads; 50% by default), the total number of keys (#keys; 10k by default), and the key-access distribution (dist) including uniform, zipfian (by default), and hotspot (80% operations touching 20% keys). Note that the default 2k transactions with 30k operations issued by 20 sessions are sufficient to distinguish PolySI from competing tools (see Section 5.4.1).

Among such general workloads, we also consider three representatives, each with 10k transactions and 80k operations in total (#sess=25, #txns/sess=400, and #ops/txn=8), in the comparison with Cobra and the decomposition and differential analysis of PolySI: (i) GeneralRH, read-heavy workloads with 95% reads; (ii) GeneralRW, medium workloads with 50% reads; and (iii) GeneralWH, write-heavy workloads with 30% reads.

We also use three synthetic benchmarks with only serializable histories of at least 10k transactions (which also satisfy SI):

- RUBiS [35]: an eBay-like bidding system where users can, for example, register and bid for items. The dataset archived by [38] contains 20k users and 200k items.
- TPC-C [43]: an open standard for benchmarking online transaction processing with a mix of five different types of transactions (e.g., for orders and payment) portraying the activity of a wholesale supplier. The dataset includes one warehouse, 10 districts, and 30k customers.
- C-Twitter [26]: a Twitter clone where users can, for example, tweet and follow or unfollow other users (following the zipfian distribution).

To assess PolySI's scalability, we also consider large workloads with one billion keys and one million transactions (with #sess=20; #txns/sess=50k). The workloads contain both short and long transactions; the default sizes are 15 and 150, respectively.

5.1.2 Setup. We use a PostgreSQL (v15 Beta 1) instance to produce valid histories without isolation violations: for the performance comparison with other SI checkers and the decomposition and differential analysis of PolySI itself, we set the isolation level to repeatable read (implemented as SI in PostgreSQL [34]); for the runtime comparison with Cobra (Section 5.4.1), we use the serializability isolation level to produce serializable histories. We co-locate the client threads and PostgreSQL (or other databases for testing; see Section 5.2.2) on a local machine. Each client thread issues a stream of transactions produced by our workload generator to the database and records the execution history. All histories are saved to a file to benchmark each tool's performance.

We have implemented PolySI in 2.3k lines of Java code, and the workload generator, including the transformation from generated key-value operations to SQL queries (for the interactions with relational databases such as PostgreSQL), in 2.2k lines of Rust code. We ensure unique values written for each key using counters. We use a simple database schema of a two-column table storing keys and values, which is effective to find real violations in three production databases (see Section 5.2).

We conducted all experiments with a 4.5GHz Intel Xeon E5-2620 (6-core) CPU, 48GB memory, and an NVIDIA K620 GPU.

#### 5.2 Finding SI Violations

- 5.2.1 Reproducing Known SI Violations. PolySI successfully reproduces all known SI violations in an extensive collection of 2477 anomalous histories [6, 16, 25]. These histories were obtained from the earlier releases of three different production databases, i.e., CockroachDB, MySQL-Galera, and YugabyteDB; see Table 2 for details. This set of experiments provides supporting evidence for PolySI's soundness and completeness, established in Section 4.
- 5.2.2 Detecting New Violations. We use PolySI to examine recent releases of three well-known cloud databases (of different kinds) that claim to provide SI: Dgraph [19], MariaDB-Galera [12], and YugabyteDB [46]. See Table 2 for details. We have found and reported novel SI violations in all three databases which, as of the time of writing, are being investigated by the developers. In particular, as communicated with the developers, (i) our finding has helped the DGraph team confirm some of their suspicions about their latest

Table 2: Summary of tested databases. Multi-model refers to relational DBMS, document store, and wide-column store.

Database	GitHub Stars	Kind	Release
New violations found:			
Dgraph	18.2k	Graph	v21.12.0
MariaDB-Galera	4.4k	Relational	v10.7.3
YugabyteDB	6.7k	Multi-model	v2.11.1.0
Known bugs [6, 16, 25]:			
CockroachDB	25.1k	Relational	v2.1.0
			v2.1.6
MySQL-Galera	381	Relational	v25.3.26
YugabyteDB	6.7k	Multi-model	v1.1.10.0

release; and (ii) Galera has confirmed the incorrect claim on preventing lost updates for transactions issued on different cluster nodes and thereafter removed any claims on SI or "partially supporting SI" from the previous documentation.

#### 5.3 Understanding Violations

MonoSAT reports cycles, constructed from its output logs, upon detecting an SI violation. However, such cycles are *uninformative* with respect to understanding how the violation actually occurred. For instance, Figure 4(a) depicts the original cycle returned by MonoSAT for an SI violation found in MariaDB-Galera, where it is difficult to identify the cause of the violation.

Hence, we have designed an algorithm to interpret the returned cycles. The key idea is to (i) bring back any potentially involved transactions and the associated dependencies, (ii) restore the violating scenario by identifying the core participants and dependencies, and (iii) remove the "irrelevant" dependencies to simplify the scenario. We have integrated into PolySI the algorithm written in 300 lines of C++ code. The pseudocode is given in [22, Appendix C]. We have also integrated the Graphviz tool [21] into PolySI to visualize the final counterexamples (e.g., Figure 4).

Minimal Counterexample. A "minimal" counterexample can facilitate understanding how the violation actually occurred. We define a minimal violation as a polygraph where no dependency can be removed; otherwise, the resulting polygraph would pass the verification of PolySI. Given a polygraph G (constructed from a collected history) and a cycle G (returned by MonoSAT), there may however be more than one minimal violation with respect to G and G due to different interpretations of uncertain dependencies. We call the one with the least number of dependencies the minimal counterexample with respect to G and G.

PolySI guarantees the minimality of returned counterexample:

Theorem 20 (Minimality). PolySI always returns a minimal counterexample with respect to G and C, with G the polygraph built from a history and C the cycle output by MonoSAT.

We defer to [22, Appendix E] for the formal definitions of minimal violation and counterexample and the proof of Theorem 20.

Violation Found in MariaDB-Galera. We present an example violation detected in MariaDB-Galera. In particular, we illustrate how the interpretation algorithm helps us locate the violation cause: *lost update*. We defer the Dgraph and YugabyteDB anomalies (causality violations) to [22, Appendix D]. In the following example, we use T:(s,n) to denote the nth transaction issued by session s.

Given the original cycles returned by MonoSAT in Figure 4(a), PolySI first finds the (only) "missing" transaction T:(1,4) (in green) and the associated dependencies, as shown in Figure 4(b). Note that some of the dependencies are uncertain at this moment, e.g., the WW dependency between T:(1,4) and T:(1,5) (in red). PolySI then restores the violating scenario by resolving such uncertainties. For example, as depicted in Figure 4(c), PolySI determines that W(0,4) was actually installed first in the database, i.e.,  $T:(1,4) \xrightarrow{WW} T:(1,5)$ , because there would otherwise be an undesired cycle with the known dependencies, i.e.,  $T:(1,5) \xrightarrow{WW} T:(1,4) \xrightarrow{WR} T:(1,5)$ . The same reasoning applies to determine the WW dependency between T:(1,4) and T:(2,13) (in blue). Finally, PolySI finalizes the violating scenario by removing any remaining uncertainties including those dependencies not involved in the actual violation (the WW dependency between T:(1,5) and T:(2,13) in this case).

The violating scenario now becomes informative and explainable: transaction T:(1,4) writes value 4 on key 0, which is read by transactions T:(2,13) and T:(1,5). Both transactions subsequently commit their writes on key 0 by W(0,13) and W(0,5), respectively, which results in a *lost update* anomaly.

#### 5.4 Performance Evaluation

In this section, we conduct an in-depth performance analysis of PolySI and compare it to the following black-box checkers:

- dbcop [6] is, to the best of our knowledge, the most efficient black-box SI checker that does not use an off-the-shelf solver. Note that, unlike our PolySI tool, dbcop does not check aborted reads or intermediate reads (see Section 4.5).
- Cobra [38] is the state-of-the-art SER checker utilizing both MonoSAT and GPUs to accelerate the checking procedure. Cobra serves as a baseline because (i) checking SI is more complicated than checking SER in general [6], and constraint pruning and the MonoSAT encoding for SI are more challenging in particular due to more complex cycle patterns in dependency graphs (Theorem 6, Section 2.2.3); and (ii) Cobra is the most performant SER checker to date.
- CobraSI: We implement the incremental algorithm [6, Section 4.3] for reducing checking SI to checking serializability (in polynomial time) to leverage Cobra. We consider two variants: (i) CobraSI without GPU for a fair comparison with PolySI and dbcop, which do not employ GPU or multithreading; and (ii) CobraSI with GPU as a strong competitor.

5.4.1 Performance Comparison with State of the Art. Our first set of experiments compares PolySI with the competing SI checkers under a wide range of workloads. All the input histories extracted from PostgreSQL (with the repeatable read isolation level) satisfy SI. The experimental results are shown in Figure 5: PolySI significantly surpasses not only the state-of-the-art SI checker dbcop but also CobraSI with GPU. In particular, with more concurrency, such as

 $<sup>^4</sup>$ https://github.com/codership/documentation/commit/cc8d6125f1767493eb61e2cc82f5a365ecee6e7a and https://github.com/codership/documentation/commit/d87171b0d1b510fe59973cb7ce5892061ce67b80

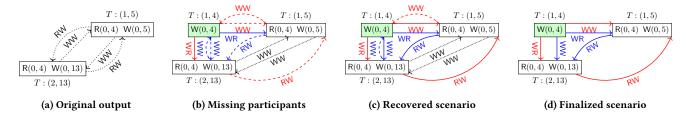


Figure 4: Lost update: the SI violation found in MariaDB-Galera. The original output dependencies are represented by dotted black arrows. The recovered dependencies are colored in red/blue with dashed and solid arrows representing uncertain and certain dependencies, respectively. The missing transaction is colored in green. We omit key 0, associated with all dependencies.

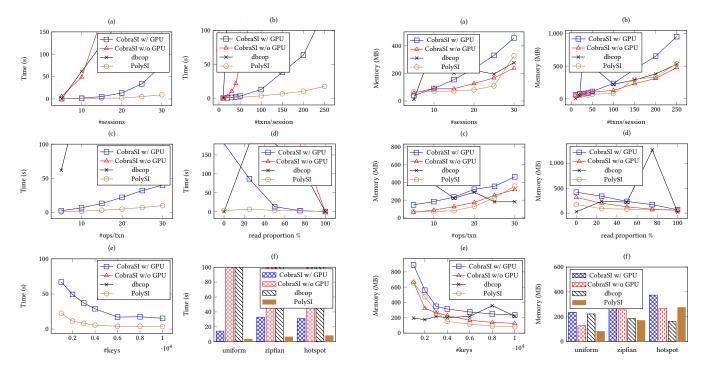


Figure 5: Performance comparison with the competing SI checkers under various workloads. Experiments time out at 180s; data points are not plotted for timed-out experiments.

more sessions (a), transactions per session (b), and operations per transaction (c), CobraSI with GPU exhibits exponentially increasing checking time<sup>5</sup> while PolySI incurs only moderate overhead. The result depicted in Figure 5(f) is also consistent: with the skewed key accesses representing high concurrency as in the zipfian and hotspot distributions, both dbcop and CobraSI without GPU acceleration time out. Moreover, even with the GPU acceleration, CobraSI takes 6x more time than PolySI. Finally, unlike the other SI checkers, PolySI's performance is fairly stable with respect to varying read/write proportions (d) and keys (e).

Figure 6: Comparison on memory overhead with competing SI checkers under various workloads.

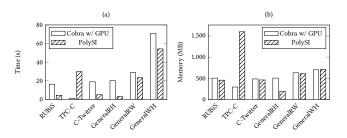


Figure 7: Comparison on time and memory overhead with Cobra with GPU acceleration under representative workloads.

In Figure 7(a) we compare PolySI with the baseline serializability checker Cobra. We present the checking time on various benchmarks. PolySI outperforms Cobra (with its GPU acceleration enabled) in five of the six benchmarks with up to 3x improvement (as

<sup>&</sup>lt;sup>5</sup>Two major reasons are: (i) Cobra has already been shown to exhibit exponential verification time under general workloads [38]; and (ii) the incremental algorithm for reducing checking SI to checking serializability typically doubles the number of transactions in a given history [6], rendering the checking even more expensive.

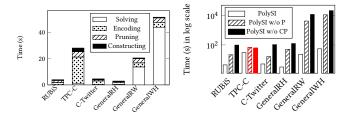


Figure 8: Decomposing PolySI's checking time into stages.

Figure 9: Diff. analysis of PolySI. Memory-exhausted runs are colored in red.

for GeneralRH). The only exception is TPC-C, where most of the transactions have the read-modify-write pattern,<sup>6</sup> for which Cobra implements a specific optimization to efficiently infer dependencies before pruning and encoding.

We also measure the memory usage for all the checkers under the same settings as in Figure 5 and Figure 7(a). As shown in Figure 6, PolySI consumes less memory (for storing both generated graphs and constraints) than the competitors in general. Note that dbcop, the only checker that does not rely on solving and stores no constraints, is not competitive with PolySI for most of the cases. Regarding the comparison on specific benchmarks (Figure 7(b)), PolySI and Cobra with GPU acceleration have similar overheads, while PolySI (resp. Cobra) requires less memory for read-heavy workloads (resp. TPC-C).

Table 3: Number of constraints and unknown dependencies before and after pruning (P) in the six benchmarks.

Benchmark	#cons.	#cons.	#unk. dep.	#unk. dep.
	before P	after P	before P	after P
TPC-C	386k	0	3628k	0
GeneralRH	4k	29	39k	77
RUBiS	14k	149	171k	839
C-Twitter	59k	277	307k	776
GeneralRW	90k	2565	401k	5435
GeneralWH	167k	6962	468k	14376

5.4.2 Decomposition Analysis of PolySI. We measure PolySI's checking time in terms of stages: constructing, which builds up a generalized polygraph from a given history; pruning, which prunes constraints in the generalized polygraph; encoding, which encodes the graph and the remaining constraints; and solving, which runs the MonoSAT solver.

Figure 8 depicts the results on six different datasets. Constructing a generalized polygraph is relatively inexpensive. The overhead of pruning is fairly constant, regardless of the workloads; PolySI can effectively prune (resp. resolve) a huge number of constraints (resp. unknown dependencies) in this phase. See Table 3 for details. In particular, for TPC-C which contains only read-only and read-modify-write transactions, PolySI can resolve all uncertainties on WW relations and identify the unique version chain for each key. The encoding effort is moderate; TPC-C incurs more overhead

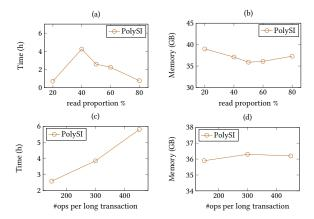


Figure 10: PolySI's overhead on large workloads with one billion keys and one million transactions.

as the number of operations in total is 5x more than the others. The solving time depends on the remaining constraints and unknown dependencies after pruning, e.g., the left four datasets incur negligible overhead (see Table 3).

5.4.3 Differential Analysis of PolySI. To investigate the contributions of PolySI's two major optimizations, we experiment with three variants: (i) PolySI itself; (ii) PolySI without pruning (P) constraints; and (iii) PolySI without both compacting (C) and pruning the constraints. Figure 9 demonstrates the acceleration produced by each optimization. Note that the two variants without optimization exhibit (16GB) memory-exhausted runs on TPC-C, which contain considerably more uncertain dependencies (3628k) and constraints (386k) without pruning than the other datasets (see Table 3).

5.4.4 Scalability. To assess PolySI's scalability, we generate transaction workloads with one billion keys and one million transactions with hundreds of millions of operations. We experiment with varying read proportions and long transaction sizes (up to 450 operations per transaction). As shown in Figure 10, PolySI consumes less than 40GB memory in all cases and at most 4 hours for checking one million transactions. We also observe that the time used increases linearly with larger-sized transactions while the memory overhead is fairly stable. To conclude, large workloads are quite manageable for PolySI on modern hardware. Note that the competing checkers, as expected, fail to handle such workloads.

#### 6 DISCUSSION

Database Schema. In our testing of production databases, we used a simple, yet effective, database schema adopted by most of blackbox checkers [6, 38, 47, 48]: a two-column table storing key-value pairs. Extending it to multi-columns or even the column-family data model could be done by: (i) representing each cell in a table as a compound key, i.e., "TableName:PrimaryKey:ColumnName", and a single value, i.e., the content of the cell [7, 29]; and (ii) utilizing the compiler in [7] to rewrite (more complex) SQL queries to key-value read/write operations.

*Unique Value.* As demonstrated in our experiments, guaranteeing "unique value" is a pragmatic, purely black-box technique, and

 $<sup>^6</sup>$ In a read-modify-write transaction, each read is followed by a write on the same key.

effective in detecting anomalies. When this assumption is broken, the complexity of the checking problem would become higher due to inferring uncertain WR dependencies (a single read may be related to multiple "false" writes). Accordingly, we could add the encoding in PolySI for unique existence of WR dependency among all uncertainties prior to SAT solving.

Optimization for Long Histories. PolySI's overhead when checking one million transactions is manageable for modern hardware. Still, optimizing PolySI for long transaction histories would help to reduce checking overhead, especially for *online* transactional processing workloads. We could consider periodically taking snapshots (via read-only transactions) across all sessions in a history using an additional client session. Such snapshots carry the summary of write dependencies thus far. As a result, at any point of time, one only needs to consider a segment of the history consisting of the latest snapshot and its subsequent transactions.

#### 7 RELATED WORK

Characterizing Snapshot Isolation. Many frameworks and formalisms have been developed to characterize SI and its variants. Berenson et al. [4] considers SI as a multi-version concurrency control mechanism (described also in Section 2.1). Adya [1] presents the first formal definition of SI using dependency graphs, which, as pointed out by [10], still relies on low-level implementation choices such as how to order start and commit events in transactions. Cerone et al. [9] proposes an axiomatic framework to declaratively define SI with the dual notions of visibility (what transactions can observe) and arbitration (the order of installed versions/values). The follow-up work [10] characterizes SI solely in terms of Adya's dependency graphs, requiring no additional information about transactions. Crooks et al. [15] introduces an alternative implementation-agnostic formalization of SI and its variants based on client-observed values read/written.

Driven by black-box testing of SI, we base our GP-based characterization on Cerone and Gotsman's formal specification [10]. In particular, our new characterization:

- (i) targets the prevalent strong session variant of SI [10, 18], where sessions have been adopted by many production databases, e.g., DGraph [19], Galera [12], and CockroachDB [13];
- (ii) does not rely on implementation details such as concurrency control mechanisms as in [4], timestamps as in [1], and the operational semantics of the underlying database as in [45];
- (iii) and naturally models uncertain dependencies inherent to black-box testing using generalized constraints (Section 3) and enables the acceleration of SMT solving by compacting constraints (Section 5.4).

Regarding the comparison with [15], despite its promising characterization of SI suitable for black-box testing, we are unaware of any checking algorithm based on it. A straightforward (suboptimal) implementation would require enumerating all permutations of the transactions in a history, e.g., 10k transactions in our experiment would require checking 10k-factorial permutations.

Dynamic Checking of SI. This technique determines whether a collected execution history of a database satisfies SI. We are unaware of any black-box SI checker that satisfies SIEGE+.

dbcop [6] is the most efficient black-box SI checker to date. The authors devise both a polynomial-time algorithm for checking serializabilty (with a fixed number of client sessions) and a polynomial-time algorithm for reducing checking SI to checking serializabilty. As demonstrated in Section 5.4, dbcop is not as efficient in practice as our PolySI tool under various workloads. Moreover, dbcop is incomplete as it does not check non-cycle anomalies such as *aborted reads* and *intermediate reads* (Section 4.5). Finally, dbcop provides no details upon a violation; only a "false" answer is returned.

Elle [27] is a state-of-the-art checker for a variety of isolation levels, including strong session SI, which is part of the Jepsen [24] testing framework. Elle requires specific data models like lists in workloads to infer the WW dependencies and specific APIs to perform list-specific operations such as "append". In contrast, PolySI is compatible with general and production workloads and uses standard key-value and SQL APIs. Elle builds upon Adya's formalization of SI [1], thus relying on the start and commit timestamps of transactions. Such information may not always be available, e.g., MongoDB [31] and TiDB [42] have no timestamps in their logs for read-only transactions. Nonetheless, the underlying SI characterization for PolySI does not rely on any implementation details. Finally, despite the theoretical soundness and completeness (modulo determinate transactions) claim, Elle's actual implementation is unsound for efficiency reasons and there are also anomalies it cannot detect. We have confirmed this with the developer [23].

ConsAD [47] is a checker tailored to application servers as opposed to black-box databases in our setting. It enforces the commit order of update transactions via artificial SQL queries, resulting in additional overhead. CAT [28] is a dynamic white-box checker for SI (and several other isolation levels). The current release is restricted to distributed databases implemented in the Maude formal language [11]. CAT must capture the internal transaction information, e.g., start/commit times, during a system run.

#### 8 CONCLUSION

We have presented the design of PolySI, along with a novel characterization of SI using generalized polygraphs. We have established the soundness and completeness of our approach. Moreover, we have demonstrated PolySI's effectiveness by detecting both known and new violations, its efficiency by showing that it outperforms the state-of-the-art tools and can scale up to large workloads, and its generality, operating over a wide range of workloads and databases of different kinds. Finally, we have leveraged PolySI's interpretation algorithm to identify the causes of the violations.

PolySI is the first black-box SI checker that satisfies the SIEGE+ principle. The obvious next step is to apply SMT solving to build SIEGE+ black-box checkers for other data consistency properties. We will also pursue the research directions discussed in Section 6.

#### **ACKNOWLEDGMENTS**

We thank the reviewers for their helpful feedback. Si Liu would like to express his sincere gratitude to Qian Li for her love and encouragement throughout this project. This work was supported by the CCF-Tencent Open Fund (Tencent RAGR20200201).

<sup>&</sup>lt;sup>7</sup>Despite the claim to support checking strong session SI, we have confirmed with the developer that Elle does not fulfill this functionality in its latest release [23].

#### REFERENCES

- [1] Atul Adya. 1999. Weak Consistency: A Generalized Theory and Optimistic Implementations for Distributed Transactions. Ph.D. Dissertation. USA
- Peter Bailis, Aaron Davidson, Alan Fekete, Ali Ghodsi, Joseph M. Hellerstein, and Ion Stoica. 2013. Highly Available Transactions: Virtues and Limitations. Proc. VLDB Endow. 7, 3 (nov 2013), 181-192. https://doi.org/10.14778/2732232.2732237
- Sam Bayless, Noah Bayless, Holger H. Hoos, and Alan J. Hu. 2015. SAT modulo Monotonic Theories. In Proceedings of the Twenty-Ninth AAAI Conference on Artificial Intelligence (AAAI'15). AAAI Press, 3702–3709.
- [4] Hal Berenson, Phil Bernstein, Jim Gray, Jim Melton, Elizabeth O'Neil, and Patrick O'Neil. 1995. A Critique of ANSI SQL Isolation Levels. In SIGMOD '95. ACM, 1-10. https://doi.org/10.1145/223784.223785
- [5] Philip A Bernstein, Vassos Hadzilacos, and Nathan Goodman. 1986. Concurrency Control and Recovery in Database Systems. Addison-Wesley Longman Publishing Co., Inc., USA.
- [6] Ranadeep Biswas and Constantin Enea. 2019. On the Complexity of Checking Transactional Consistency. Proc. ACM Program. Lang. 3, OOPSLA, Article 165 (Oct. 2019), 28 pages. https://doi.org/10.1145/3360591
- [7] Ranadeep Biswas, Diptanshu Kakwani, Jyothi Vedurada, Constantin Enea, and Akash Lal. 2021. MonkeyDB: Effectively Testing Correctness under Weak Isolation Levels. Proc. ACM Program. Lang. 5, OOPSLA, Article 132 (oct 2021), 27 pages. https://doi.org/10.1145/3485546
- [8] Ahmed Bouajjani, Constantin Enea, Rachid Guerraoui, and Jad Hamza. 2017. On verifying causal consistency. In POPL'17. ACM, 626-638.
- Andrea Cerone, Giovanni Bernardi, and Alexey Gotsman. 2015. A Framework for Transactional Consistency Models with Atomic Visibility. In CONCUR'15 (LIPIcs), Vol. 42. Schloss Dagstuhl-Leibniz-Zentrum fuer Informatik, 58-71.
- [10] Andrea Cerone and Alexey Gotsman. 2018. Analysing Snapshot Isolation. J. ACM 65, 2, Article 11 (Jan. 2018), 41 pages. https://doi.org/10.1145/3152396
- [11] Manuel Clavel, Francisco Durán, Steven Eker, Patrick Lincoln, Narciso Martí-Oliet, José Meseguer, and Carolyn Talcott. 2007. All about Maude - a High-Performance Logical Framework: How to Specify, Program and Verify Systems in Rewriting Logic. Springer-Verlag, Berlin, Heidelberg.
- [12] MariaDB Galera Cluster. Accessed February 14, 2023. https://mariadb.com/kb/ en/what-is-mariadb-galera-cluster/.
- [13] CockroachDB. Accessed February 14, 2023. https://www.cockroachlabs.com/.
- Thomas H. Cormen, Charles E. Leiserson, Ronald L. Rivest, and Clifford Stein. 2009. Introduction to Algorithms, Third Edition (3rd ed.). The MIT Press.
- [15] Natacha Crooks, Youer Pu, Lorenzo Alvisi, and Allen Clement. 2017. Seeing is Believing: A Client-Centric Specification of Database Isolation. In PODC '17. ACM, 73-82. https://doi.org/10.1145/3087801.3087802
- [16] Ben Darnell, Accessed February 14, 2023. Lessons Learned from 2+ Years of Nightly Jepsen Tests. https://www.cockroachlabs.com/blog/jepsen-testslessons/.
- Oracle Database, Accessed February 14, 2023. https://www.oracle.com/database/.
- [18] Khuzaima Daudjee and Kenneth Salem. 2006. Lazy Database Replication with Snapshot Isolation. In VLDB'06. VLDB Endowment, 715-726.
- [19] Dgraph. Accessed February 14, 2023. https://dgraph.io/.
- Yifan Gan, Xueyuan Ren, Drew Ripberger, Spyros Blanas, and Yang Wang. 2020. IsoDiff: Debugging Anomalies Caused by Weak Isolation. Proc. VLDB Endow. 13, 12 (July 2020), 2773-2786. https://doi.org/10.14778/3407790.3407860
- [21] Graphviz. Accessed February 14, 2023. Open source graph visualization software. https://graphviz.org/.
- Kaile Huang, Si Liu, Zhenge Chen, Hengfeng Wei, David Basin, Haixiang Li, and Anqun Pan. 2022. Efficient Black-box Checking of Snapshot Isolation in Databases. Technical Report. https://arxiv.org/abs/2301.07313.
- Kaile Huang, Si Liu, Zhenge Chen, Hengfeng Wei, David Basin, Haixiang Li, and Anqun Pan. Accessed February 14, 2023. Issue #17. https://github.com/jepsen-

- io/elle/issues/17.
- Jepsen. Accessed February 14, 2023. https://jepsen.io.
- Jepsen. Accessed February 14, 2023. Issue #824. https://github.com/YugaByte/ yugabyte-db/issues/824.
- Nick Kallen. Accessed February 14, 2023. Big Data in Real Time at Twitter. https://www.infoq.com/presentations/Big-Data-in-Real-Time-at-Twitter/
- Kyle Kingsbury and Peter Alvaro. 2020. Elle: Inferring Isolation Anomalies from Experimental Observations. Proc. VLDB Endow. 14, 3 (Nov. 2020), 268-280.
- Si Liu, Peter Csaba Olveczky, Min Zhang, Qi Wang, and José Meseguer. 2019. Automatic Analysis of Consistency Properties of Distributed Transaction Systems in Maude. In TACAS 2019 (LNCS), Vol. 11428. Springer, 40-57.
- Wyatt Lloyd, Michael J. Freedman, Michael Kaminsky, and David G. Andersen. 2013. Stronger semantics for low-latency geo-replicated storage. In NSDI' 13. USENIX Association, 313-328.
- [30] Haonan Lu, Siddhartha Sen, and Wyatt Lloyd. 2020. Performance-Optimal Read-Only Transactions. In OSDI 2020. USENIX Association, 333-349.
- MongoDB. Accessed February 14, 2023. https://www.mongodb.com/
- Christos H. Papadimitriou. 1979. The Serializability of Concurrent Database
- Updates. J. ACM 26, 4 (oct 1979), 631–653. https://doi.org/10.1145/322154.322158 Daniel Peng and Frank Dabek. 2010. Large-Scale Incremental Processing Using Distributed Transactions and Notifications. In OSDI'10. USENIX Association, USA 251-264
- PostgreSQL. Accessed February 14, 2023. Transaction Isolation. https://www. postgresql.org/docs/current/transaction-iso.html.
- RUBiS. Accessed February 14, 2023. Auction Site for e-Commerce Technologies Benchmarking. https://projects.ow2.org/view/rubis/.
- Microsoft SQL Server. Accessed February 14, 2023. https://www.microsoft.com/ en-us/sql-server/.
- Yair Sovran, Russell Power, Marcos K. Aguilera, and Jinyang Li. 2011. Transactional Storage for Geo-Replicated Systems. In SOSP '11. ACM, 385-400. https: //doi.org/10.1145/2043556.2043592
- Cheng Tan, Changgeng Zhao, Shuai Mu, and Michael Walfish. 2020. COBRA: Making Transactional Key-Value Stores Verifiably Serializable. In OSDI'20. Article
- Douglas B. Terry, Alan J. Demers, Karin Petersen, Mike Spreitzer, Marvin Theimer, and Brent B. Welch. 1994. Session Guarantees for Weakly Consistent Replicated Data. In PDIS. IEEE Computer Society, 140-149.
- Jepsen testing of MongoDB 4.2.6. Accessed February 14, 2023. http://jepsen.io/ analyses/mongodb-4.2.6.
- Jepsen testing of TiDB 2.1.7. Accessed February 14, 2023. https://jepsen.io/ analyses/tidb-2.1.7.
- TiDB. Accessed February 14, 2023. https://en.pingcap.com/tidb/.
- TPC. Accessed February 14, 2023. TPC-C: On-Line Transaction Processing Benchmark. https://www.tpc.org/tpcc/.
- [44] Todd Warszawski and Peter Bailis. 2017. ACIDRain: Concurrency-Related Attacks on Database-Backed Web Applications. In SIGMOD 2017. ACM, 5-20. https: //doi.org/10.1145/3035918.3064037
- Shale Xiong, Andrea Cerone, Azalea Raad, and Philippa Gardner. 2020. Data Consistency in Transactional Storage Systems: A Centralised Semantics. In ECOOP'20, Vol. 166. 21:1-21:31. https://doi.org/10.4230/LIPIcs.ECOOP.2020.21
- [46] YugabyteDB. Accessed February 14, 2023. https://www.yugabyte.com/.
- Kamal Zellag and Bettina Kemme. 2014. Consistency anomalies in multi-tier architectures: automatic detection and prevention. VLDB J. 23, 1 (2014), 147-172. https://doi.org/10.1007/s00778-013-0318-x
- [48] Rachid Zennou, Ranadeep Biswas, Ahmed Bouajjani, Constantin Enea, and Mohammed Erradi. 2019. Checking Causal Consistency of Distributed Databases. In NETYS 2019 (LNCS), Vol. 11704. Springer, 35-51. https://doi.org/10.1007/978-3-030-31277-0\_3