T.V.Prabhakar & H.V.Sahasrabuddhe

Computer Sci. Dept., I.I.T. Kanpur, INDIA : 208016

ABSTRACT: This is a proposal for a new data-structure called chained B-trees (CB-trees). CB-trees exhibit а superior access cost curve compared to B-trees. They provide the same amount of space utilisation as B-trees and are not any more expensive to build. this paper we define CB-trees and In study their performance vis_a_vis B-trees through extensive simulation studies. Simulations were done through a novel technique which allows large random trees to be simulated in core.

1.INTRODUCTION: B-trees proposed hu Bayer& McCreisht [Bayer 72] are widely used for orsanisins larse indices. Simple maintenance alsorithms, reasonable SPACE utilisation and logarithmic access cost are the main reasons for their popularity. Several B-tree data-structure the variants of the literature, appoarod (eg. in B*Trees, B⁺trees EKnuth 73, COMER 793, [Lomet 81], Signature Digital B-trees Trees [PRABHAKAR 83] etc.). The main thrust of these variants is in improving space utilisation and/or access costs. Шø yet ernense here another data-structure based on the B-tree model. We call it a Chained-B-tree or a

Permission to copy without fee all or part of this material is granted provided that the copies are not made or distributed for direct commercial advantage, the VLDB copyright notice and the title of the publication and its date appear, and notice is given that copying is by permission of the Very Large Data Base Endowment. To copy otherwise, or to republish, requires a fee and or special permission from the Endowment. CB-tree for short. CB-trees exhibit an access cost curve (number of keys vs. averase heisht > superior to that of a B-tree, provide the same amount of space utilisation and comparable construction cost. Nodes im a CB-tree might span over two disk pages and accessing all keys in such a node requires two page Thus all leaf nodes nodes are fetches. not at the same number of Pade fetches away from the root. However, they are different from height-balanced-multiway trees [Pagli 79].

In the next section we explain the motivation behind modifying the basic B-tree definition. Section 3 defines discusses CB-trees. and Here we also examine them in relation to other data structures proposed in the literature. A novel technique to simulate in core large randomly built tree structures is used to examine the performance of CB-trees vis-a-vis B-trees. In section 4 we briefly describe this technique and present simulation Section 5 presents results. а SUMMary and conclusions to the paper.

2.MOTIVATION: A B-tree of order n has the following properties: 1:Every node except the root ___ill have at least n keys and at most 2n kove. 2:A node with i keys will have (i+1) descendants. 3:The root may have 2 feu 35 25 descendants.

4:All leaves are at the same distance from the root.

A new key to be inserted is accomodated in a leaf node. If the leaf node oveflows (contains more than 2n keys) it is split into two nodes each with n keys and the centre key is pushed up to be accomodated at the parent node.

Proceedings of the Tenth International

The tree grows in height when the root splits, the average height going up by one. Then the average height stays almost constant till the next split of the root. Variation of average height with number of keys can be seen in fig.5.1.

We observe that when the root is split to accomodate an up-coming key, all sub-trees eminating from the root are penalised by increasing their height. This is necessiated by the restriction that all leaves be at the same distance from the root. If we relax this constraint, one way to accomodate an upcoming key is to chain a new node to the root and absorb it there as shown in fig.1.

Notice that only sub-trees m and (m+1) have their height increased by 1 and the rest of the sub-trees retain their earlier height. This results in a tree whose average height is less than if the node has been split. With this in mind we define the CB-tree.

In a CB-tree of order n 3.1 CB-tree: 1.Every node is either a simple node(encompasses one disk page) or a compound node(encompasses two disk pages). 2.Every node except the root is at least half full. That is, a simple node will have a minimum of n keys and a maximum of 2n keys. A compound node will have at least (2n+1) keys and atmost 4n keys. 3. The root may have only one key (2 descendants). 4.All leaf nodes have the same number of nodes (either simple or compound) in the path to the root.

In a compound node the two pages are referred to as the main and twin. Disk pages for these two nodes need not be contiguous and can be assigned from anywhere on the disk. The twin can be reached only via the main page. Hence to access entries on a twin an extra page fetch is necessry. Leaf nodes are equi-distant from the root in node count but can differ by a ratio of 1:2 in page fetches.

A key insertion is done as in a B-tree observing the following rules: Rule 1: Do not split an overflowing simple node if doing so will cause the root to split. Rule 2: Always split an overflowing compound node.

Proceedings of the Tenth International Conference on Very Large Data Bases.

Rule 3: Split a compound node even if it is not full when doins so will not cause the root to split.

When all the nodes in the path to the root are saturated a split at the leaf also splits the root . Rule 1 indicates, at such a time do not split the leaf but chain a new page convertins it into a compound node. We observe that this operation retains the average height of keys in a CB-tree close to the height before insertion whereas a B-tree would have grown in height by 1. Thus in a CB-tree first the leaf nodes acquire chains and become compound nodes.

According to rule 2, a compound node is always split if it overflows. This might result in the root splitting if it is already a compound node which is full.

It is possible to have compound nodes in the tree even when their ancestor nodes are not saturated. This can occur as follows: Consider a node "a" with "x" and "y" as two of its descendants. Node "a" is saturated and so are its ancestors. Now "x" and "y" overflow and are converted to compound nodes, "x-x'" and "y-y'". If the compound node "x-x'" again overflows it is split into two simple nodes. A key "a" is 1 be pushed up and node converted to a compound node "a-a'". One can see that the compound node "a-a'" can accomodate more kews but it has a descendant which is also a compound node. In such a situation when the next key insertion occurs in "y-y'", it is split into two simple nodes nodes with the upcoming key accomodated at the compound node "a-a'". Fis.2 illustrates this sequence of events.

Among the data-structures reported in the literature of related interest height-halanced-multiway trees are [Pasli 79], Symmetric Binary B-trees [Bayer 73,Wirth 77] and Disital B-trees [Lomet 81]. Heisht-balanced-multiway trees are like AVL trees [Knuth 73] where the height of all sub-trees at any node may differ by one. Symmetric binary B-trees have been proposed to avoid pre-allocation of space to nodes which are anyway senerally not full. Here a 2-3 tree node with 2 keys and 3 pointers is constructed out of 2 nodes with 1 key and 2 pointers. Disital B-trees have nodes which can span over

several contisuous disk pages. However, only one of these disk pages need be fetched for each data access. This is achieved by using bits of the keys to decide which disk block is to be fetched.

CB-trees are different from all these data-structures. Unlike in a height-balanced-multiway tree the longest sath length in a CB-tree can be twice as much as the longest path length in a neighbouring sub-tree. CB-trees are not higher order generalisations of symmetric binary B-trees either where an order 2n node could be composed by 2 order n nodes. This is so because when an order n node sets full in a symmetric binary B-tree it automatically sets chained to another order n node to provide a full node of order 2n. In a CB-tree such chains are made only under certain conditions. Disital B-trees are since they use clearly different prefixes (disital searchins) and are not comparison based. But like in a CB-tree an overflowing node in a split Disital-B-tree can be Ör compoundd. A compoundd disital B-tree node occupies two consecutive disc After doubling, entries in its Pades. ancestor are modified so that only one of these two disc pages need be fetched at any time. The choice between doubling or splitting a node is decided by considering the utilisation of its ancestor and siblings, Note that in a CB-tree the decision to split or chain is arrived at by consulting the utilisation of its ancestors.

3.2 CB-tree Algorithms. Nodes in a CB-tree are composed of the following record structure:

node = record TWIN : boolean ; KEYSHERE : 1..2n ; KEYS : array [1..2n] of

> key-type) P : array [0..2n] of

> > î node

end 🕴

The 'TWIN' field on a node will indicate if it is a compound node. For a compound node the TWIN flag on main is set to 'true' and PE2N3 points to its twin . On a twin node 'TWIN' is always set to false. KEYSHERE is a count for the number of keys on the node.

3.2.1 SEARCH: Searchins for a key in

Proceedings of the Tenth International Conference on Very Large Data Bases. the tree in similar to searching in a B-tree. Fig.3 gives a function to search for a key in a CB-tree.

The main advantage of a CB-tree over a B-tree is in the average page fetches required for a search. In both the tree, a search is completed in O (los N) time, for N keys in the tree. In the worst case a B-tree search will take $1+\lfloor \log_n (\frac{N+1}{2}) \rfloor$ pase fetches. For a CB-tree the farthest node in the worst case may be $2(\log_n (\frac{N+1}{2})) \rfloor$ pases away. At the same time there will be leaf nodes nearer to the root than this worst case, reducing the average height. The average height is sometimes better than the average height of a B-tree. We do not yet have an expression for the expected average height of a CB-tree. Experiments were conducted to compare the average heights of random B-trees and CB-trees. The next section sives details of these experiments.

3.2.2 INSERTION: Key insertion in a CB-tree is handled in such a way that overflowing nodes penalize as little jas possible the rest of the tree. As explained before, an overflowing simple node gets split or gets converted to a compound node depending on it.a ancestors' occupancy. An overflowing compound node is always split. A compound node may sometimes sets split even when it does not overflow. Fis.4 sketches the algorithm for inserting a key in a CB-tree. Here the predicate THERE_IS_SPACE_HERE is true for a node if it is not full. That is, for a simple node THERE_IS_SPACE_HERE is true if it has less than 2n entries and for a compound node less than 2n entries on its twin(the main will alwyas have 2n entries). Similarly THERE_IS_SPACE_ABOVE is true for any node if for any of its ancestors THERE_IS_SPACE_HERE is true.

Like in a B-tree an insertion will take O(log n) page reads and page writes. Accessing the entries on a twin page of a compound node requires an extra page fetch. If a key were to be inserted on the main page of a compound node the twin also need be fetched and rewritten.

3.2.3 Key Deletion: Deletins a key is very similar to key deletion in a B-tree. When a node underflows it is mersed with its siblings to maintain 50% occurancy. An underflowing compound

node sets converted to a simple node.

4.1 SIMULATION RESULTS: In the absence of analytical results to evaluate CB-trees, we decided to examine their performance through simulation studies. Simulations were done using a novel technique which allows random trees of large size to be built in the main the memory. (See EYao 78] for definition of random trees). This method of simulation does not store the key values in the tree. Only the structural information (number of keys at each node, in each sub-tree, pointers to the sub-tree) is retained. A key insertion is done by navisating through this to a page containing a random number in the range 1 to (N+1) and undating its key count (There are N keys in the tree). This way an order n tree with N keys can be simulated for structural information in O(N/n) memory locations. For example a million key tree of order 50 can be accomodated in under 100k bytes.

Our objective in these simulation studies was to examine CB-tree vis-a-vis B-trees for the following performance measures:

- 1. Averase heisht
- Storage utilisation
 Construction cost

Average height of a tree is the averase number of links traversed(including the link to reach the root) to execute a successful search operation. Storage utilisation is the ratio between the space occupied and space allotted. Construction cost is measured in pages read and written to build the tree.

Trees of medium order(15,20,25,30) were examined for their performance over an operating range extending to 100000 keys. Each tree was studied over 20 instances of randomly generated trees.

4.2 Average Height: Figures 5.1 to 5.4 give the average access cost curves for these trees. Also shown is the access cost curve of an 'ideal tree'. An ideal tree sives the best possible average height for a multiway tree. In here, the leaves may differ in height by one and only the unsaturated nodes are the farthest nodes.

The average height of a B-tree grows in sharp steps at the points where the root splits. After a root split the

height stays constant for a large number split). of insertions(till the next CB-trees exhibit a more gradual increase in height with increase in tree size. They are like B-trees (in fact, they 'are' B-trees) till the point where the root of a B-tree would have been split. After that they grow differently for some time and asain acquire the share of B-trees. When the root splits in a B-tree, a CB-tree leaf acquires a chain becoming a compound node. Height of the CB-tree grows gradually as more and more nodes become compound nodes. When the CB-tree root sets saturated as a compound node it splits. This is the point when its height overshoots that of a B-tree(This overshoot is too small to observe in trees of order 20 and 25). But quickly after that it loses all its compound nodes and continues to grow like B-tree till one of the leaf nodes become a compound node.

Areas under the B-tree and CB-tree access cost curves were computed for comparison. Table 1 indicates the same along with the standard deviation recorded for each of these areas. If each of them is assumed to be normally distributed about their means, the random variable

$$T = \frac{\overline{\chi} - \overline{\gamma}}{(s_1^*/n_1 + s_2^*/n_2)} v_z$$

where $s_1^2 = \sum (x_1 - \overline{X})^2$ and

$$\mathbf{s}_{2}^{2} = \sum \left(\mathbf{u}_{1} - \vec{\mathbf{Y}} \right)^{2},$$

n, ∗n ~ number of samples in X and Y.

is approximately distributed 35 æ Student-t with I degrees of freedom where I is calculated as [Green 78]

$$\frac{1}{I} = \frac{1}{(n_1 - 1)} * \left(\frac{s_1^2 / n_1}{s_1^2 / n_1 + s_2^2 / n_2} \right)^2 + \frac{1}{(n_2 - 1)} * \left(\frac{s_2^2 / n_2}{s_1^2 / n_1 + s_2^2 / n_2} \right)^2$$

The computed significance level for

Proceedings of the Tenth International Conference on Very Large Data Bases.

the hypothesis: Area under the CB-tree acess cost curve is less than Area under B-tree access cost curve came out to negligibly small.

4.3 Storage Utilisation: No marked differences were observed amons the number of pages that each tree occupies. Table 2 indicates the average storage utilisation for trees of order 25 at various points of their grwoth. Also shown are the standard deviations for these samples and the confidence level for the hypothesis: 0.95*Mean(B-tree) <≖ Mean(CB-tree) <= 1.05*Mean(B-tree) These are computed using the t-statistic described earlier.

4.4 Construction Cost: This parameter does not particularly appear to be in favour of any of the two trees. Table 3 shows a sample of the page accesses (reads and writes) incurred per insertion for contructing these trees. Even though CB-trees required less page accesses at the maximum tree size simulated, it is more likely that the oscillatory behaviour indicated in the earlier readings to continue.

5.CONCLUSIONS: A data-structure (Chained B-trees) for index organisation has been proposed. It is obtained by modifying the B-tree definition to allow leaf nodes at different distances (measured in page fetches) away from the root. Simulation studies were conducted to examine its performance as compared to B-trees. The following conclusions were reached:

> 1) CB-trees exhibit a more stradual srowth in their average height with increase in number of keys. Compared to a B-tree this growth curve is nearer to the best possible by a multiway tree. 2) CB-trees provide the same amount

of space utilisation as B-trees. 3) It is no more expensive to construct a CB-tree than a B-tree

6.REFERENCES :

[BAYER 72] : Bayer,R. & McCreisht,E., 'Orsanisation and Maintenance of Larse Indices', Acta Informatica, Vol 1, 173-189

[BAYER 73] : Bayer,R. 'Symmetric Binary B-trees:Data Structure and Algorithms', Acta Informatica Vol 1;4, 290-306

CCOMER 793 :Comer,D., 'The Ubiquitous B-Tree', ACM Computing Surveys, Vol 11(2),1979,121-138

CGREEN 78] : Green, J.R., Margerison, D., 'Statistical Treatment of Experimental Data', Elsevier/North-Holland Inc., First Revised Reprint

[KNUTH 73] : Knuth,D. 'Art of Programming, Vol 3', Addison Wesley

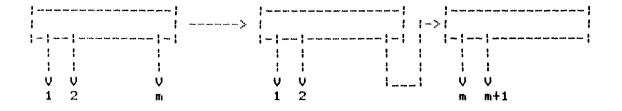
[LOMET 81] : Lomet, D.B. 'Disital B-trees', Proc. 7 Intnl. Conf. on Vers Large Data Bases

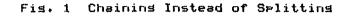
CPAGLI 79] : Pasli,L. 'Heisht Balanced Multiway Trees', Info. Systems Vol.4, 290-306

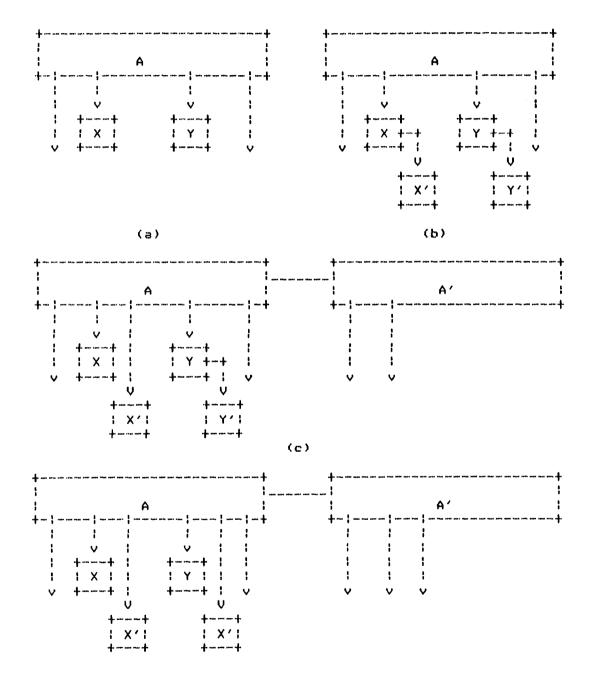
[PRABHAKAR 83] : Prabhakar;T.V. & Sahasrabuddhe;H.V. 'Signature Trees - A Data Structure for Organising Large Indices', Proc. IEEE Intnl. Conf. on Sytems Man & Cybernetics, New-Delhi Dec 83-Jan 84

[WIRTH 77] : Wirth;N. 'Algorithms + Data Structures = Programs', Prenrice-Hall Inc.

EYao 78] : Yao;A.C. 'On Random 2-3 Trees', Acta Informatica Vol 9, 159-170





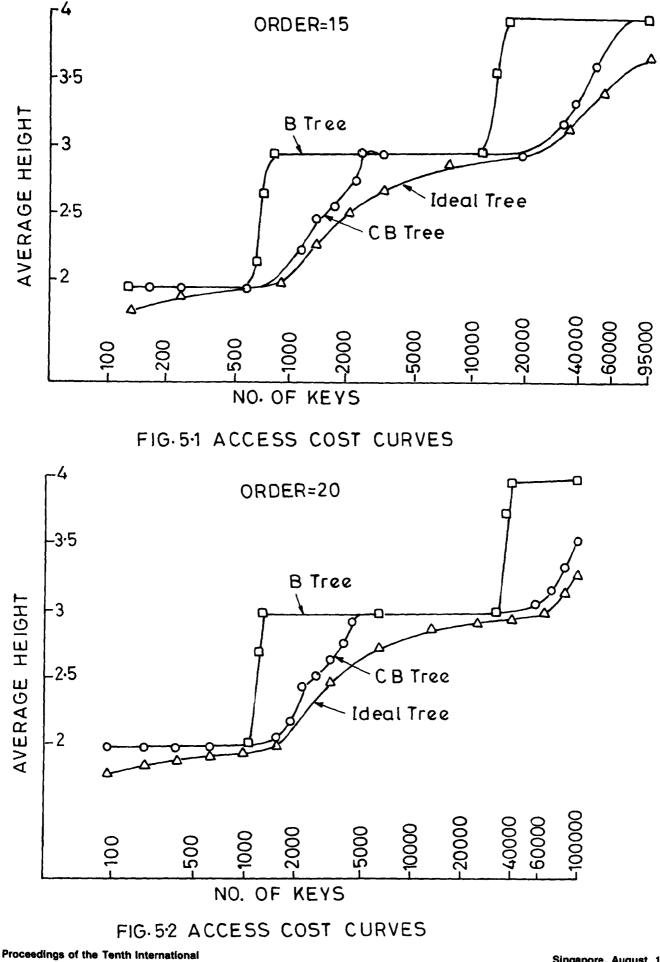


(d)

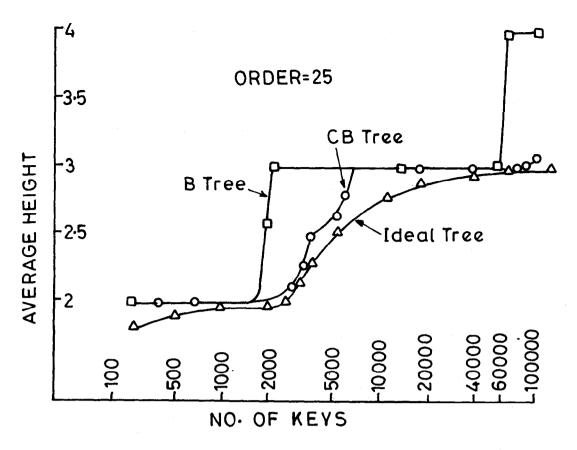
Figure 2

```
function SEARCH(K:KEY-type ; X ; ^ to A NODE );boolean ;
   C SEARCH FOR K IN THE TREE POINTED BY X. SEARCH IS TRUE IF KEYS
    IS FOUND OR FALSE OTHERWISE >
      begin
          if X=nil then SEARCH := false
          else with X<sup>^</sup> do
            besin
                        K of
                 case
                       K in {KEIJ,KE2],..KEKEYSHEREJ} : SEARCH := true ;
                       K < K[1] ; SEARCH := SEARCH(K,P[0]) ;
                       K < KEIJ < KEI+1] : SEARCH := SEARCH(K,PEKEYSHEREJ) ;
                       K > KEKEYSHERE] : SEARCH := SEARCHEK,PEKEYSHERE])
    end end end #
               FIG.3 Function SEARCH
procedure INSERT #
{ TO INSERT A KEY K IN THE SUB-TREE ROOTED AT X<sup>^</sup> }
      besin
          if X=nil then PUSH THE KEY UP
          else
          with X<sup>m</sup> do
            besin
                if TWIN then
                  besin
                       FIND THE APPROPRIATE SUB-TREE in THE
                       COMPUND NODE THROUGH A BINARY SEARCH!
                       INSERT KEY in THE SUB-TREE;
                       if SUB-TREE SPLITS
                       then
                           if (THERE_IS_SPACE_HERE) and (not THERE_IS_SPACE_ABOVE)
                                   then ABSORB THE UPCOMING KEY
                             else
                               besin SPLIT THE COMPOUND NODE
                                   ABSORB THE UPCOMING KEY
                                   PUSH A KEY UP
                               end
                       else if (THERE_IS_SPACE_ABOVE) then begin
                                                                SPLIT THE COMPOUND
                                                                NODE.PUSH A KEY UP
                                                               end
                  end
                else { node is a simple node }
                  besin
                      FIND APPROPRIATE SUB-TREE in NODE BY BINARY SEARCH;
                      INSERT KEY in SUB-TREE;
                      if (SUB-TREE SPLITS) then
                             if (THERE IS SPACE HERE) then ABSORB THE UPCOMING KEY
                             else if (THERE IS SPACE ABOVE)
                                  then
                               besin SPLIT THE NODE;
                                   ABSORB THE UPCOMING KEY;
                                   PUSH A KEY UP
                               end
                            else
                              besin
                                   CONVERT THE SIMPLE NODE to A COMPOU
                                   NODE BY CHANING A NEW PAGE;
                                   ABSORB THE UPCOMING KEY
                                     end
         end
                 end
     endi
             Fig.4 Procedure to Insert a key in a CB-tree
  Proceedings of the Tenth International
```

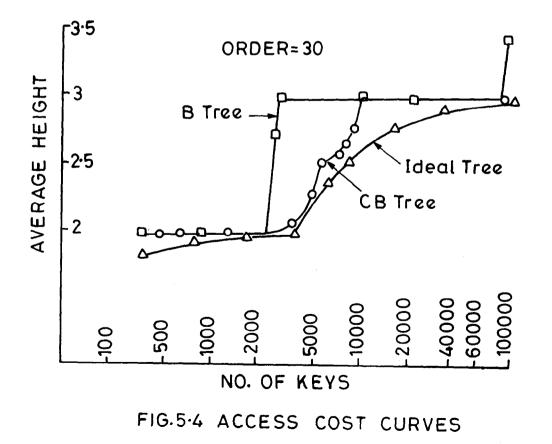
Conference on Very Large Data Bases.



Conference on Very Large Data Bases.







Proceedings of the Tenth International Conference on Very Large Data Bases.

	B-TR	EE	CB-TREE		
ORDER	MEAN	S.D	MEAN	S.D.	
15	367559,9200	1009.8646	336640.3100	2086.7847	
20	364900.9800	1422.8034	312586.8800	1139.0156	
25	345847.6600	105.21402	301769.3300	311.9264	
30	281530.5200	1515,3457	276414.7400	189.1412	

TABLE 1. AREAS UNDER THE ACCESS COST CURVE

KEYS	MEAN		STANDARD DEV.		CONF .
	B-TREE	CB-TREE	B-TREE	CB-TREE	
1037	0.683582	0,682783	0.042821	0.019812	99.6679
2500	0.689363	C.707390	0.021834	0.022676	98,7485
4957	0.691083	0.695623	0.012508	0.017007	99.9999
10841	0.696409	0.689499	0.009957	0.007964	99 . 9999
21497	0.696491	0.691716	0.006805	0.006014	99.9999
28827	0.688875	0.690629	0.006490	0.005213	99,9999
42628	0.693709	0.691429	0.005045	0.004914	99.9999
63036	0.685374	0.690657	0.004829	0.003951	99.9999
76655	0.690161	0.694073	0.002767	0.003542	99.9999
84530	0.692911	0.695727	0.003168	0.003900	99.9999
93215	0.695055	0.697747	0.003496	0.003475	99.9999
102793	0.693298	0.699631	0.003372	0.003213	99,9999

TABLE 2. STORAGE UTILISATION ORDER OF THE TREE = 25

CONF. = 1.0 - SIGNIFICANCE LEVEL OF THE HYPOTHESIS: 0.95*MEAN(B-TREE) <= MEAN(CB-TREE) <= 1.05*MEAN(B-TREE)

KEYS	B-TREE			N-TREE	
	MEAN	ST.DEV.	MEAN	ST. DEV.	
1037	3.00376	0.00357	3,03905	0.00309	
2500	3,30908	0.03165	3,16890	0.01910	
4957	3.68015	0.01623	3.61846	0.04221	
10841	3.88472	0.00729	3.94463	0.04186	
21497	3.97033	0.00386	4.00065	0.02111	
28827	3.99311	0.00285	4.01528	0.01551	
42628	4.01374	0.00194	4.02902	0.01058	
63036	4.07762	0.01610	4.03887	0.00704	
76655	4.25146	0.01290	4.05996	0,00771	
84530	4.32637	0.01166	4.08162	0.00889	
93215	4.39433	0.01061	4,10993	0.01041	
102793	4+45627	0.00974	4.14360	0.01130	

TABLE 3. PAGES READ:WRITES/INSERTION ORDER OF THE TREE = 25

Proceedings of the Tenth International Conference on Very Large Data Bases.