Towards Social Data Platform: Automatic Topic-focused Monitor for Twitter Stream *

Rui Li[†] ruili1@illinois.edu Shengjie Wang[†] wang260@illinois.edu Kevin Chen-Chuan Chang⁺.∗ kcchang@illinois.edu

[†] Department of Computer Science, University of Illinois at Urbana-Champaign, Urbana, IL, USA * Advanced Digital Sciences Center, Illinois at Singapore, Singapore

ABSTRACT

Many novel applications have been built based on analyzing tweets about specific topics. While these applications provide different kinds of analysis, they share a common task of monitoring "target" tweets from the Twitter stream for a topic. The current solution for this task tracks a set of manually selected keywords with Twitter APIs. Obviously, this manual approach has many limitations. In this paper, we propose a data platform to automatically monitor target tweets from the Twitter stream for any given topic. To monitor target tweets in an optimal and continuous way, we design Automatic Topic-focused Monitor (ATM), which iteratively 1) samples tweets from the stream and 2) selects keywords to track based on the samples. To realize ATM, we develop a tweet sampling algorithm to sample sufficient unbiased tweets with available Twitter APIs, and a keyword selection algorithm to efficiently select keywords that have a near-optimal coverage of target tweets under cost constraints. We conduct extensive experiments to show the effectiveness of ATM. E.g., ATM covers 90% of target tweets for a topic and improves the manual approach by 49%.

1. INTRODUCTION

Recently, various social media services, such as Twitter and Weibo, have emerged to support users to publish and share information online. In particular, Twitter, a pioneer of such social media services which we will focus on, is the most popular "micro-blog" for users to publish and share tweets. It now has nearly 140 million active users, who generate 340 million tweets everyday.

Proceedings of the VLDB Endowment, Vol. 6, No. 14

Compared to traditional media (e.g., web pages), Twitter and other social media have several unique advantages: 1) broad coverage, tweets cover every aspect of our life, from national news (e.g., president election), local events (e.g., car theft at 2nd st.), to personal expressions (e.g., "I like iPad"); 2) fresh content, with the brevity of tweets (140 characters) and the wide use of mobile devices, tweets are generated timely; 3) rich attributes, tweets not only contain text but also are associated with many attributes (e.g., authors, time stamps and locations).

The unique advantages of Twitter and other social media make them information treasures for many applications.

- Emergency Management (EM) Monitoring tweets about emergencies (e.g., crimes and disasters) helps first aid responders to detect and handle crises timely. E.g., Sakaki et al. [21] track earthquakes instantly, and Li et al. [12] detect crime events in real time.
- Business Intelligence (BI) Monitoring tweets about products (e.g., "iPad") or brands (e.g., "Apple") helps business owners to know customers' opinions [26] and address them accordingly. Moreover, it even provides accurate indicators for market analysts to predict stock prices [22].
- Political Analysis (PA) Monitoring tweets about politics helps politicians to find concerns of voters in particular demographic groups (*e.g.*, females in California), and supports political analysts to predict election results [24].

As these and many other scenarios indicate, social media based applications [21, 12, 24, 22] usually share the same workflow. They start with collecting potentially relevant tweets for a topic (*e.g.*, crime), apply a classifier f to automatically determine whether a collected tweet is indeed relevant to the topic, and process the tweets that pass f for application-specific analysis.

Thus, while these applications conduct different kinds of analysis, they face the same problem of monitoring target tweets from the Twitter stream with respect to a given classifier f. Everyday, while hundreds of millions of tweets are generated, only a small percentage of them may pass the classifier f as target tweets for an application. It is difficult to collect most of them effectively.

To effectively support monitoring target tweets for any applications (*e.g.*, EM, BI, PA), we propose a *social data platform*, which allows users to plug in any classifier f as input and automatically collects target tweets for f from the Twitter stream as output. Ideally, the platform should meet the following requirements.

^{*}This material is based upon work partially supported by NSF Grant IIS 1018723, the Advanced Digital Science Center of the University of Illinois at Urbana-Champaign and the Multimodal Information Access and Synthesis Center at UIUC. Any opinions, findings, and conclusions or recommendations expressed in this publication are those of the author(s) and do not necessarily reflect the views of the funding agencies

Permission to make digital or hard copies of all or part of this work for personal or classroom use is granted without fee provided that copies are not made or distributed for profit or commercial advantage and that copies bear this notice and the full citation on the first page. To copy otherwise, to republish, to post on servers or to redistribute to lists, requires prior specific permission and/or a fee. Articles from this volume were invited to present their results at The 39th International Conference on Very Large Data Bases, August 26th - 30th 2013, Riva del Garda, Trento, Italy.

Copyright 2013 VLDB Endowment 2150-8097/13/14... \$ 10.00.

- Optimal: it should collect, with optimal or near-optimal guarantees, as many target tweets as possible under given computation resources, since many applications need a comprehensive coverage of target tweets to perform accurate analysis (e.g., reporting a car theft at 2nd street). As target tweets are sparsely scattered, they are hard to catch comprehensively.
- Continuous: it should collect target tweets from the Twitter stream continuously, since new tweets are being created all the time. As target tweets with new content (e.g., "Boston bomb") may arise, it is challenging to capture the dynamics of the Twitter stream.

While the two requirements are crucial for all applications, current solutions of monitoring target tweets for a given classifier f (topic) cannot satisfy them.

Twitter provides a set of APIs [25], which represent standard programmatic ways of monitoring a document stream, but none of them can directly be used for monitoring target tweets for a topic. The *filter* API, which returns all the tweets containing a given keyword, will miss many target tweets that do not contain the keyword. The *sample* API, which returns 1% of all tweets (and thus 1% of target tweets), is insufficient for many applications mentioned above. The *firehose* API returns all tweets but requires a specific permission to use. Even if it is open to access, as it requires prohibitive processing costs (*e.g.*, classifying all tweets), it is inefficient to use. Thus, for Twitter, monitoring target tweets for a topic is an unsolved problem.

Given Twitter APIs, since target tweets for a topic (e.g., crime) may share some relevant keywords (e.g., "shoot"), many existing applications [21, 26, 22] use the filter API with a set of manually selected keywords (e.g., {"shoot", "kill"}). However, this manual approach has severe disadvantages. First, it is laborious, as it requires extensive human efforts to select keywords for each topic. Second, the selected keywords have no guarantee of optimality. People might miss useful keywords (e.g., "police") and thus many target tweets. Third, the keywords may quickly become outdated as time goes by, since new target tweets, which have different contents from previous ones (e.g., "Boston bomb"), are emerging and will be missed by them.

ATM Framework Thus, to monitor target tweets for a given classifier (topic), we have to address how to enable *automatically* selecting "optimal" and "continuous" keywords.

As our first contribution, in Sec. 3, we propose the Automatic Topic-focused Monitor (ATM) framework. Our basic intuition is that the "current" can predict the "near future". Particularly, to select optimal and continuous keywords, we can estimate the "usefulness" of any set of keywords based on recent samples from the Twitter stream and select the most "useful" set to monitor. Thus, ATM takes a sampling, optimizing and tracking approach to monitor target tweets *iteratively.* In an iteration, ATM 1) samples tweets from the stream to enable estimation, 2) optimizes keywords to use based on their estimated coverage of target tweets, and 3) tracks target tweets with the selected keywords. To monitor target tweets continuously, ATM repeats the procedure in iterations (i.e., it tracks a new set of keywords every iteration). Since within a short iteration contents of tweets are similar and ATM selects keywords based on their coverage, the keywords are optimal. Further, in every iteration, AT-M updates keywords according to recent samples from the Twitter stream, so the keywords are *continuous*.

Tweet Sampling To realize ATM, we need to sample a *sufficient* number of *random* tweets from the Twitter stream in each iteration for accurate estimation. It is challenging because the available APIs are *limited* or *biased*. As we will prove in Sec. 4, the "accuracy" of the estimated coverage of keywords is inversely related to the sample size, so the *sample* API, which only returns 1% of tweets in an iteration, is limited. Further, directly using the *filter* API with keywords is biased to the tweets containing the keywords.

As our second contribution, in Sec. 4, we develop a random sampling algorithm to collect a sufficient number of random tweets with the limited and biased APIs. To sample additional tweets, we effectively combine the available APIs to conduct random walk sampling on a carefully designed "tweet graph". The method samples tweets according to a trial distribution defined by the graph. Further, we utilize rejection sampling to adjust the tweets from the trial distribution to the uniform distribution. As the main merit of our algorithm, we carefully design a tweet graph, which connects tweets with appropriate weights, to make sure that the random walk sampling 1) can be easily realized with the available APIs and 2) theoretically converges to a known trial distribution over tweets.

Keyword Selection To realize ATM, we further need to optimize keywords to use for a given classifier based on samples. When optimizing keywords, we have to consider "filtering costs" at Twitter and "post-processing costs" in AT-M, since each selected keyword (or collected tweet) takes filtering (or post-processing) costs and both computation resources are limited. We formally model our problem as selecting a set of keywords that have the maximum coverage of target tweets under two cost constraints, 1) cardinality constraint, which limits the number of selected keywords below a threshold M, and 2) budget constraint, which limits the total number of collected tweets below a budget B. The problem is challenging, as we have to select keywords *efficiently*. As we will prove in Sec. 5, the problem is *NP-hard*, which prohibits finding the optimal solution in real time.

As our third contribution, in Sec. 5, we develop a keyword selection algorithm, which finds a near-optimal solution in polynomial time. Towards developing our algorithm, we observe and prove that our problem possesses a desirable "submodular" property. While optimizing a submodular function with one constraint is well known, our problem has two constraints and needs a new solution. Based on the fact that maximizing a submodular function with one constraint can be approximated with a greedy algorithm, we develop a new greedy algorithm for our problem, which first relaxes our problem to a simple problem with one constraint (*i.e.*, cardinality). We also give its approximation rate.

Experiments We implement our ATM framework based on the two algorithms and evaluate it with extensive experiments in Sec. 6. Our experiments show the following results. First, our sampling algorithm collects a large number of additional random tweets. Second, our selection algorithm 1) is effective, which collects 84% of target tweets for a topic with only 20 keywords and improves the best baseline by 19%, 2) is efficient, and 3) works for various topics and constraints. Third, as an integrated framework, ATM greatly improves a manual (and static) approach by 49%.

2. RELATED WORK

In this section, we discuss our related work. Our work is related to crawling web pages, monitoring social media, and retrieving relevant documents with keywords.

Web page crawling has been a fundamental task since the beginning of the Web. Many studies, which focus on different issues, have been done. A good survey of them can be found in [16]. Among them, Chakrabarti *et al.* [5] propose the concept of focused crawling, which crawls pages relevant to a predefined topic. Specifically, before crawling a URL, a topic-focused crawler analyzes the URL's context and its link structure to determine whether it is relevant. Our task is different, as we monitor tweets for a topic with keywords instead of crawling pages via hyperlinks.

Social media monitoring becomes an important task due to the emergence of social media based applications. While most applications [21, 22, 24] monitor data based on a manual approach, some automatic monitors have been proposed. Hurst and Maykov [7] propose an architecture for monitoring general blogs, but they select blog feeds using simple rules (e.q., how often a new blog is posted) without considering topics. Our problem is different, as we design a topic-focused monitor. Boanjak et al. [4] propose a focused crawler, which crawls topic related tweets from heuristically selected users (*i.e.*, the user who has the most connections to the existing ones). We [12] also present a heuristic rule to select keywords for monitoring crime-related tweets. However, these methods have two limitations: 1) they select users/keywords heuristically without any performance guarantees, and 2) they do not consider cost constraints.

Selecting keywords to retrieve relevant documents have been studied [20, 8, 1, 6] in other settings (instead of monitoring social media). For example, Robertson and Jones [20] design a weighting function to find keywords to retrieve additional relevant documents for a query. Agichtein and Gravano [1] utilize the function in [20] and other rules to find the keyword queries that retrieve only the relevant documents for information extraction. As these methods [20, 8, 1, 6] focus on different settings, they are not to find the keywords that have the *maximum coverage* of target tweets for a topic under two cost constraints. Thus, they 1) neither have guaranteed performance for our problem (e.q., keywords selected)in [1, 20] are too specific to cover many target tweets), 2) nor consider cost constraints (e.q., they [6] do not limit thetotal number of collected documents). Further, they do not address how to sample sufficient tweets from the Twitter stream to update keywords iteratively.

Our ATM framework advances the above methods [12, 4, 20, 8, 6] from two aspects. First, ATM selects keywords in a constrained optimization approach, which 1) finds near-optimal keywords with guarantees and 2) considers two types of costs. Second, ATM updates keywords in iterations, which monitors the dynamic Twitter stream continuously. To enable updating keywords, we design a sampling algorithm to sample random tweets from the stream.

3. OVERVIEW

In this section, we propose our ATM framework and abstract two challenging problems in realizing ATM.

Twitter APIs To begin with, we introduce three Twitter APIs for monitoring public tweets from the Twitter stream. They represent three *standard programmatic ways* of accessing a corpus. Details of them can be found in [25].

- Sample returns a set of random samples (approximately 1%) of all public tweets.
- **Filter** returns the public tweets that match given filter predicates (*e.g.*, a keyword "police").
- Firehose returns all public tweets.

Given the three APIs, we choose the *filter* API to monitor target tweets for a topic for two reasons. First, we cannot use the sample API or the firehose API. The sample API only gives 1% of target tweets, which are not enough for many applications (e.g., detecting local crimes [12] or predicting stock prices based on redundancies [22]). We note that the *sample* API returns the same samples even if we call it from different machines. The *firehose* API requires a permission to use and is not available to general users. Even if it is available, we should not use it, as it requires prohibitive processing costs (e.g., processing all the tweets). Second, it is possible to collect most target tweets for a topic (e.g., crime) using the *filter* API with well selected keywords, since, intuitively, different target tweets may share similar keywords (e.g., "shoot"). We note that Twitter has other APIs, but they are not for monitoring public tweets. E.g., the user API requires a user's authentication, and returns the tweets from his friends.

ATM Overview Based on Twitter APIs, we propose AT-M to effectively monitor the Twitter stream for any given classifier (topic). As Fig. 1 illustrates, ATM generally takes any classifier f as input and outputs target tweets for f under certain cost constraints. Specifically, given a classifier f(*e.g.*, crime), to collect its targets tweets from the Twitter stream in an optimal and continuous way, ATM iteratively selects optimal keywords to track.

At the *i*th iteration, to monitor target tweets with "optimal" keywords, ATM works in three steps. First, to enable estimating the usefulness of any set of keywords, a *sampler* collects a large amount of tweets S_i (*e.g.*, t_1 :"police detained 17 people...", t_2 : "car theft ...", t_3 : "enjoy my tea...") from the stream. Then, given the samples S_i and the classifier f, a selector selects a set of keywords K_i^* (*e.g.*, {"police", "theft"}) that have the maximum coverage of target tweets in S_i (*e.g.*, t_1 , t_2) under cost constraints. Finally, a *tracker* calls the *filter* API with K_i^* to collect target tweets (*e.g.*, t: "police arrested ...") from the stream for this iteration.

To monitor target tweets with new content "continuously", ATM updates keywords iteratively. While the tracker monitors target tweets with keywords K_i^* for the i^{th} iteration, the sampler collects new samples S_{i+1} (e.g., t_1 "bomb in Marathon...", t_2 "FBI came...", t_3 "good food...") for the $(i+1)^{th}$ iteration. When the i^{th} iteration finishes, the selector selects a new set of keywords K_{i+1}^* ({"bomb", "FBI"}) based on S_{i+1} , and the tracker uses K_{i+1}^* to collect target tweets for this new iteration.

Here, we explain that it is reasonable to take a classifier f as input. As we motivated in Sec.1, our goal is to generally support monitoring target tweets for various social media based applications (*e.g.*, EM, BI, PA), which have already used classifiers [12, 22, 26] to *automatically* determine their target tweets. Thus, our framework only leverages the existing classifiers in those applications and does not add any extra burden. Further, while our focus is not the scenarios where classifiers do not already exist, it is possible to train classifiers and use ATM for these scenarios, since many classifiers have been studied in general or for Twitter [26, 19],

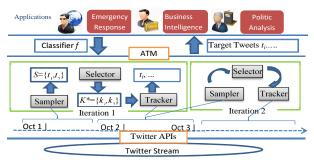


Figure 1: Overview of ATM

and can accurately predict target tweets for a topic with advanced models [26, 19] and novel features [12].

We further emphasize that the iteration length l should be carefully set in ATM. For any topic, l could not be too short or too long. On the one hand, l cannot be too long (e.g., a day) since target tweets with new content may emerge and need to be captured with new keywords. On the other hand, l cannot be too short (e.g., 5 mins), since we may not collect enough tweets in a short iteration to accurately estimate the usefulness of keywords. Further, since different topics require different numbers of samples for accurate estimation (e.g., a sparse topic like crime needs many samples) and their target tweets change at different rates (e.g., tweets aboutolympics news develop very fast), l should be different for different topics. Thus, for a topic, we treat l as an important parameter to tune. As ATM works for any given l, we can find a reasonable l for a topic via testing the performance of ATM with different l. We note that we focus on the two essential problems of each iteration in this paper and leave how to automatically set l for a topic as our future work.

ATM meets our requirements in Sec. 1. First, it is guaranteed to use *optimal* or *near-optimal* keywords, since we can intuitively assume that, within a short iteration, target tweets are similar to those in samples, and it selects keywords based on their usefulness on the samples. Second, it can *continuously* monitor target tweets, since every iteration it uses new keywords based on the most recent samples.

To realize ATM, in each iteration (*i.e.*, a short time period), we have to 1) sample a sufficient amount of random tweets, which may be more than the samples returned by the *sample* API (*i.e.*, 1% of tweets in an iteration) for accurate estimation, and 2) efficiently find the optimal keywords to use under cost constraints based on the samples.

Here, we treat them as two independent problems, tweet sampling and keyword selection, for two reasons. First, a separate sampler is "topic-independent" and can collect samples for serving different topics (e.g., crime or politic). Second, each problem is meaningful by itself with many applications. The solution for tweet sampling can be used as a general crawler to collect sufficient random tweets, as many applications (e.g., estimating prosperities of the Twitter stream in a day) require collecting more than 1% of tweets. The solution for keyword selection can also be applied to other scenarios (e.g., selecting experts for a community). We note that, for Twitter, which has access to all the tweets, the first problem might be easy, but how to solve the second problem is unclear. Further, as most social media based applications [21, 22, 12] only have access to the filter and sample APIs, both problems are challenging.

Problem Abstraction Next, we formally define the two problems. To begin with, we introduce some notations. We use 1) t as a tweet, 2) k as a keyword, 3) T as the set of all the tweets in an iteration, and 4) K as the set of all the keywords that can be used as filters. A keyword $k \in K$ can be any single term (*e.g.*, "police"). To cover all useful keywords, K should be complete (*i.e.*, it covers all the keywords in T). We can construct K via enumerating all the unigrams in T. We use K' to denote a subset of K. We define the *match* of a tweet t, denoted as M(t), as the set of keywords that t contains, and the *volume* of a keyword k, denoted as V(k), as the set of the tweets containing k.

First, we abstract the *tweet sampling* problem. We represent a set of samples of T as S. To make unbiased estimation, S should be *uniformly* sampled from T, which means that $\forall t_i, t_j \in T$, the probability of t_i in S, denoted as $P(t_i \in S)$, is the same as $P(t_j \in S)$. To make accurate estimation, S should contain a *sufficient* number of samples, which means |S| should be larger than a threshold γ . Thus, we formally state the tweet sampling problem as follows.

Tweet Sampling Problem Let T be all the tweets in an iteration. Given a threshold γ , which is smaller than |T|, the filter API, and the sample API, output a set of samples $S \subset T$, s.t. $\forall t_i, t_j \in T$, $P(t_i \in S) = P(t_j \in S)$ and $|S| > \gamma$.

Next, we abstract the keyword selection problem. We denote the given classifier for a topic as a binary function f. Given a tweet t, f outputs 1 if t is revelent to the topic, and 0 otherwise. If f(t) = 1, we call t a target tweet, and use R to represent all target tweets, $R = \{t|f(t) = 1, t \in T\}$. Based on f, we quantify the "usefulness" of keywords as follows. We define the *cover* of a keyword k, denoted as C(k), as the set of the target tweets containing k, $C(k) = \{t_j | t_j \in V(k) \cap R\}$, and measure the usefulness of a set of keywords $K' \subset K$, denoted as U(K'), as the number of the target tweets covered by K', $|\cup_{k_i \in K'} C(k_i)|$. In this paper, we use "usefulness" and "coverage" interchangeably. Further, we formally model two constraints.

- Cardinality constraint limits filtering costs of a solution K'. It takes costs to filter incoming tweets for each keyword, but such computation resources are limited. *E.g.*, the *filter* API only accepts up to 400 keywords as filters. Thus, we use K''s cardinality |K'| to model its filtering costs, and limit |K'| below a threshold M.
- Budget constraint limits post-processing costs of a solution K'. It takes costs to process each collected tweet, but such computation resources are limited. We use the number of the tweets collected by K' to model its post-processing costs, denoted as P(K'), and limit P(K') below a budget B. $P(K') = \sum_{k_i \in K'} |V(k_i)|$. We measure P(K') as the sum of the volumes of keywords in K' without considering that a tweet can be covered by multiple keywords, since each keyword filter is applied individually and we suffer from processing such redundancies.

Now, we formally abstract the keyword selection problem.

Keyword Selection Problem Given a classifier f, a set of tweets T, a set of candidate keywords K, a threshold M and a budget B, output $K' \subset K$, s.t. U(K') is maximized subject to $|K'| \leq M$ and $P(K') \leq B$.

4. TWEET SAMPLING PROBLEM

We first focus on the *tweet sampling* problem. We aim to collect a *sufficient* number of *random* samples S from all the tweets T in an iteration with the available Twitter APIs (*i.e.*, the *filter* and *sample* APIs) for estimating the usefulness U(K') and the post-processing cost P(K') for any set of keywords K'.

4.1 Motivation

First, we motivate the need of a sampling algorithm besides the sample API, which returns 1% of tweets. As we discussed in Sec. 3, to capture the dynamics of the Twitter stream, especially for fast developing topics (*e.g.*, olympic news), ATM prefers a short iteration. Further, as we will show below, to enable accurate estimation, ATM needs a sufficient number of samples, which may be more than 1% of tweets in an iteration. Thus, it is desirable to have a sampling algorithm, which provides additional samples besides the sample API, to enable collecting sufficient samples in a short iteration or to speed up the sample API for capturing the dynamics of the stream.

Next, we develop a theorem to formally relate the estimation accuracy and the sample size. We focus on estimating U(K') for a set of keywords K', but our discussion can be applied to P(K'). We denote the estimated value in S as $\tilde{U}(K')$ to differentiate it from the true value U(K') in T.

We first show our intuition for the theorem. Here, we take a simple but realistic assumption. While the sample API samples tweets with replacement, we assume it samples without replacement, since T is very large and the chance of getting the same sample is negligible. Intuitively, as U(K')measures the number of the tweets that 1) are target tweets and 2) match any keyword $k \in K'$ in T. a random tweet from T has a probability U(K')/|T| to meet the two requirements. Since a set of random samples S can be viewed as drawing tweets repeatedly for |S| times, we can view S as a Bernoulli Process with a success probability U(K')/|T|, and $\tilde{U}(K')$ as the number of successes in |S| independent Bernoulli trials, which follows the binomial distribution with a success probability U(K')/|T|. Thus, our task becomes how accurately we can estimate the parameter |U(K')|/|T|of the binomial distribution with $\tilde{U}(K')$ succusses observed from |S| samples. We directly obtain our theorem from existing results about the parameter estimation for the binomial distribution in statistics [27].

THEOREM 4.1. Given random samples S from the set T and an error percentile α , with $1 - \alpha$ confidence, $\frac{|U(K')|}{|T|}$ is within $\frac{\tilde{U}(K')}{|S|} \pm z_{1-\alpha/2} \sqrt{\frac{\tilde{U}(K')/|S|-(\tilde{U}(K')/|S|)^2}{|S|}}$, where $z_{1-\alpha/2}$ is the $1 - \alpha/2$ percentile of the standard normal distribution.

The theorem is useful from several aspects. 1) It shows that, given a confidence level (e.g., 95%), we should increase the sample size |S| to make our estimation $\tilde{U}(K')/|S|$ close to the true value U(K')/|T|. 2) It gives a formula to calculate the necessary number of samples for achieving a certain accuracy. 3) It shows that the required numbers of samples are different for different topics, since U(K') is different.

4.2 Tweet Sampling Algorithm

Now, we develop our sampling algorithm with the available Twitter APIs. Since the *sample* API may not provide enough samples, we need to use the *filter* API. However, directly using it with a set of keywords is *biased* to the tweets containing those keywords. Thus, it is challenging to collect additional *unbiased* (or uniform) samples. Here, we clarify that we aim to collect *additional* samples besides those returned by the *sample* API instead of replacing them. We develop our sampling algorithm based on a widely used sampling framework, which *uniformly* samples nodes from a graph via integrating two sampling methods, *random walk* sampling and *rejection* sampling. In the literature, specific algorithms have been developed based on the framework to sample pages from the Web graph [3] or users from a social network graph [9]. In this paper, we adopt the framework to develop a new algorithm for sampling tweets with the available Twitter APIs. It is possible, because we can connect tweets as a "tweet graph" through the APIs. However, we cannot apply the existing algorithms, because they sample from different graphs (*e.g.*, a social network graph) with different access functions (*e.g.*, getting friends of a user). We must design our own "tweet graph" and sample with the available APIs.

Preliminary To begin with, we briefly describe *random* walk sampling and *rejection* sampling methods.

Random Walk on a graph G(N, E), where N denotes a set of nodes and E denotes a set of weighed edges, is a markov chain on a finite state space N [13]. It can be described as a surfer randomly walking among G. At a node n_i , the surfer visits a neighbor node n_i randomly according to the weight of their edge e_{ii} . After several steps, the surfer reaches different nodes with different probabilities. In theory, if Gis "ergodic", the probabilities of visiting different nodes are guaranteed to converge to a distribution ϕ over nodes N. G is *ergodic*, if 1) G is strongly connected, and 2) the greatest common denominator of all cycle lengths is 1. Thus, random walk sampling works in two steps. 1) It randomly walks for several steps, which are called as the *burning period*. 2) It generates the next visited node as a sample. If G is ergodic, the samples are generated according to the distribution ϕ defined by G, which we call a *trial distribution*.

Rejection Sampling is a simulation method for generating samples according to a target distribution π with samples generated from a trial distribution ϕ . Intuitively, it uses "acceptance probabilities" to bridge the gap between ϕ and π . E.g., when π is the uniform distribution and ϕ is another distribution, it assigns high acceptance probabilities to instances that have low probabilities in ϕ . As rejection sampling only cares the relativity of ϕ and π , it is defined based on their un-normalized forms. We define an un-normalized form of a distribution π , denoted as $\hat{\pi}$, if $\exists Z_{\pi}, s.t. \forall n \in N$, $\hat{\pi}(n) = \pi(n) \times Z_{\pi}$. Given an un-normalized trial distribution $\hat{\phi}$ and an un-normalized target distribution $\hat{\pi}$ over the space N, the acceptance probability of an instance n is defined as $\hat{\pi}(n)/(C\hat{\phi}(n))$, where C is a constant that satisfies $C \ge \max_{n \in N} \hat{\pi}(n)/\hat{\phi}(n)$.

Algorithm 1 TweetSample()	
while true do	
$t = \text{RandomWalk}_{\phi}();$	
toss a coin with head probability $\frac{\hat{\pi}(t)}{C\hat{\phi}(t)}$;	
If head return t end while	

Sampling Algorithm Alg. 1 shows our sampling algorithm based on the framework. It first calls RandomWalk_{ϕ} to get a sample t. This function utilizes the available APIs to conduct random walk sampling on a "tweet graph". We denote the *tweet graph* as G(T, E), where the nodes are tweets T and they are connected by weighed edges E. We will define G and describe RandomWalk_{ϕ} in detail later. As t follows the trial distribution ϕ defined by G instead of the uniform distribution π , Alg. 1 then applies rejection sampling to decide whether t is accepted with the acceptance probability $\hat{\pi}(t)/(C\hat{\phi}(t))$. As π is the uniform distribution, $\hat{\pi}(t) = 1$. We show $\hat{\phi}(t)$ and C after we define G.

Challenges To complete Alg. 1, we need to design G(T, E), which connects tweets T with weighed edges E. It is not easy, as G has to meet two requirements.

- Feasible: We can realize random walk from t_i to t_j according to their edge weight e_{ij} with the available APIs.
- *Ergodic:* G must be ergodic so that random walk on G converges to a unique probability distribution ϕ .

Tweet Graph As the key merit of our algorithm, we design a tweet graph G, which meets the two requirements. We clarify that our algorithm only needs to conduct random walk from a tweet to another tweet according to their weight in G and does not need to build a complete G explicitly. We use $P(t_i \to t_j)$ to denote the probability of walking from t_i to t_j . According to random walk sampling, $P(t_i \to t_j) = \frac{e_{ij}}{D(t_i)}$, where $D(t_i)$ is the degree of t_i , $D(t_i) = \sum_{t_j \in T} e_{ij}$.

To make G feasible, we use the *filter* API to randomly "walk" from t_i to t_j . As the *filter* API uses a keyword to retrieve tweets, we can implement walking in two steps. First, we randomly pick a keyword k from the set of keywords in t_i , which is $M(t_i)$. Second, we use the *filter* API with k to get a random tweet t_j from the set of the tweets containing k, which is V(k). In this way, the probability of walking from t_i to t_j through a keyword k is $\frac{1}{|M(t_i)||V(k)|}$. As t_i and t_j may share multiple keywords, denoted as $M(t_i) \cap M(t_j)$, we have $P(t_i \to t_j) = \frac{1}{|M(t_i)|} \sum_{k \in M(t_i) \cap M(t_j)} \frac{1}{|V(k)|}$. For different t_j , $P(t_i \to t_j)$ is proportional to $\sum_{k \in M(t_i) \cap M(t_j)} \frac{1}{|V(k)|}$, as $|M(t_i)|$ is a constant at a specific t_i . According to the definition, $P(t_i \to t_j)$ is proportional to e_{ij} , so we directly set e_{ij} as $\sum_{k \in M(t_i) \cap M(t_j)} \frac{1}{|V(k)|}$.

However, G with e_{ij} defined above may not be ergodic, as G may not be strongly connected.

To make G ergodic, we add a small teleport weight to the edge of any pair of tweets. Thus, at a tweet t_i , we can "jump" to any tweet t_j with a *small* probability. As any pair of tweets is connected, G is ergodic. Specifically, we add a total weight λ for jumping from t_i to all the tweets in T, and a weight $\frac{\lambda}{|T|}$ for jumping from t_i to t_j . Thus, we adjust e_{ij} as $\left(\sum_{k \in M(t_i) \cap M(t_j)} \frac{1}{|V(k)|}\right) + \frac{\lambda}{|T|}$. To implement jumping from t_i to t_j , we use a sample returned by the *sample* API, as we can view the *sample* API as a uniform sampler, which returns a tweet t_j with $\frac{1}{|T|}$ but can only be used for a limited number of times (i.e., |T|/100). Thus, G is feasible.

According to the new weight, we need to determine how likely we do "walking" and "jumping" at a tweet t_i . We first calculate the new $D(t_i)$ based on the new weight e_{ij} , and then derive $P(t_i \to t_j)$ based on $\frac{e_{ij}}{D(t_i)}$.

$$\begin{split} D(t_i) &= \sum_{t_j \in T} ((\sum_{k \in M(t_i) \cap M(t_j)} \frac{1}{|V(k)|}) + \frac{\lambda}{|T|}) = |M(t_i)| + \lambda \Big(1\Big) \\ P(t_i \to t_j) &= \frac{|M(t_i)|}{|M(t_i)| + \lambda} (\sum_{k \in M(t_i) \cap M(t_j)} \frac{1}{|V(k)| |M(t_i)|}) \end{split}$$

Based on Eq. 2, we can interpret $P(t_i \to t_j)$ as a combination of "walking" $(\sum_{k \in M(t_i) \cap M(t_j)} \frac{1}{|V(k)||M(t_i)|})$ based on the *filter* API with a probability $\frac{|M(t_i)|}{|M(t_i)|+\lambda}$ and "jumping" $(\frac{1}{|T|})$

+ $\frac{\lambda}{|M(t_i)|+\lambda} \frac{1}{|T|}$

based on the sample API with a probability $\frac{\lambda}{|M(t_i)|+\lambda}$. λ works as a parameter for choosing "jumping" or "walking".

We discuss how to set λ . λ is used to theoretically guarantee that our graph is ergodic and our random walk converges, so it should be a non-zero value. As we will prove below, our random walk converges to different known distributions with different λ , and all of them can be adjusted to the uniform distribution. Here, the λ value plays the same role as the teleport weight used in pagerank [17]. Pagerank converges with any non-zero teleport weight. In our scenario, a large λ will cause to use the *sample* API a lot and collect only a small percentage of *additional* samples with the *filter* API. Thus, to collect many additional samples, we set λ to a small value (*i.e.*, 0.1) in practice.

Convergence Distribution As G is ergodic, random walk on G converges to a unique distribution ϕ over T. We formally give the un-normalized distribution $\hat{\phi}$ over T with Theorem 4.2.

THEOREM 4.2. The random walk on G(T, E) converges to an un-normalized distribution $\hat{\phi}$ over T, where $\hat{\phi}(t) = |M(t)| + \lambda, \forall t \in T$.

PROOF. According to our definition, we have $e_{ij} = e_{ji}$. Thus, G can be viewed as an undirected graph. According to [13], the stationary distribution of an undirected and complete graph is proportional to the degree distribution. As Eq. 1 shows, $D(t) = |M(t)| + \lambda$. Thus, $\hat{\phi}(t)$ is $|M(t)| + \lambda$.

The theorem formally shows that we can sample tweets according to a known distribution for any λ . Further, we can use rejection sampling to adjust the tweets according to the uniform distribution. As $\hat{\phi}(t)$ is at least one and $\hat{\pi}(t) = 1$, C = 1 is sufficient for the acceptance probability.

Random Walk Algorithm Now, we present RandomWalk $_{\phi}$ in Alg. 2. "Burning" is a general term used in Markov chain Monte Carlo methods (*e.g.*, random walk sampling) to describe getting a "good" starting point t_0 . Usually, we can start from the previous sample collected by the algorithm and may throw away some iterations at the very beginning. After burning, the algorithm generates a sample based on t_0 . It decides whether "walking" or "jumping" with probability $\frac{|M(t_0)|}{|M(t_0)|+\lambda}$. If yes, it samples a keyword k from $M(t_0)$, calls the *filter* API with k, and outputs a random tweet matching k as the sample. Otherwise, it uses a sample from the samples returned by the *sample* API.

Algorithm 2 RandomWalk _{ϕ} ()
$t_0 = $ do Burning;
toss a coin with head probability $\frac{ M(t_0) }{ M(t_0) +\lambda}$;
if !head then
$k = \text{randomly sample a keyword from } M(t_0);$
t = a random tweet returned by the <i>filter</i> API with k;
else
t = a random tweet returned by the sample API;
end if
$\mathbf{return} \ t;$

Efficiency We now discuss the efficiency of our algorithm. Our algorithm costs insignificant CPU resources, as it only requires to compute a few easy-to-compute variables (*e.g.*, $|M(t_0)|$). Its efficiency mainly depends on how quickly we get a sample with the Twitter APIs (*e.g.*, it takes time to connect Twitter and get a sample). We can efficiently implement it in practice (*e.g.*, we start multiple random walkers

(2)

together and merge their API requests; and when calling the *filter* API with a keyword, we cache several samples for future reuse). As our experiments will show, our algorithm runs efficiently in the Twitter stream. *E.g.*, it collects 30K *additional* samples per hour from the stream, which helps to speed up the *sample* API by 1.4 times.

Further, we explain that our algorithm enables collecting a desired percentage of random samples from the Twitter stream. While the number of additional samples collected by a single instance of our algorithm is limited (*i.e.*, 30K), running our algorithm in parallel can scale up the efficiency, since different instances randomly choose different keywords and collect different samples. As our experiments will show, two instances of our algorithm collect 1.96 times as many additional samples as a single instance. Recall that calling the *sample* API from different machines gives the same samples (*i.e.*, 1%). Further, it is reasonable to collect random samples with multiple instances for ATM, since, as we mentioned in Sec 3, the samples are "topic-independent" and can serve many topics (*e.g.*, crime, politic).

5. KEYWORD SELECTION PROBLEM

We now develop our keyword selection algorithm. As we need to select keywords in each iteration (*e.g.*, every hour) timely, the algorithm has to be efficient. Here, we simply view the collected samples S as the entire set of tweets T. **NP-hard Problem** To formally argue that our problem is difficult, we prove the following theorem.

THEOREM 5.1. Keyword selection problem is NP-hard.

PROOF. We prove the theorem via reducing the set cover problem to our problem. The set cover problem is, given an element set $E = \{e_1, ..., e_m\}$, a collection $S = \{S_1, ..., S_n\}$ of subsets of E, and an integer I, to determine whether there is a sub-collection $S' \subset S$ of size I that covers E. We reduce it to our problem. For $\forall e_j \in E$, we create a tweet t_j in Tand let $f(t_j) = 1$; for $\forall S_i \in S$, we create a keyword k_i in K. We set $t_j \in C(k_i)$ if $e_j \in S_i$. We set B to infinite, and M to I. If we have a solver g(T, K, M, B) for our problem, then we can use it to solve the set cover problem by checking whether the keywords returned by g(T, K, M, B) can cover |T| target tweets. The reduction completes the proof. \Box

The theorem suggests that there is no polynomial time algorithm for the optimal solution. A basic exponential algorithm works as follows. It enumerates all the subsets that contain at most M keywords, evaluates their usefulness and post-processing costs, and outputs the most useful set whose costs are under the budget. It is inefficient, as it enumerates $|K|^M$ subsets, where |K| is usually larger than thousands and M is larger than 10.

While we cannot find the optimal solution efficiently, we aim to find a near-optimal solution efficiently. Towards developing our algorithm, we make two contributions.

Nontrivial Submodular Maximization Problem As our first contribution, we formally prove a desirable property (submodular) of the usefulness measure U(K') in our problem, and model our problem as a non-trivial submodular function maximization problem.

In combinatorial optimization problems, the submodular property of a target function F is a desirable property for deriving efficient approximation algorithms. Specifically, a function $F: 2^S \to \mathbb{R}$, which returns a real value of any subset $S' \subset S$, is a submodular function if $F(B \cup \{e\}) - F(B) \leq S$

 $F(A \cup \{e\}) - F(A)$ for any $A \subset B \subset S$ and $e \in S \setminus B$. Maximizing such a function with some types of constraints (*e.g.*, the cardinality or budget constraint) can be solved near-optimally with simple greedy algorithms. In the literature, the submodular property has been studied for many NP-hard problems (*e.g.*, the set cover and knapsack problems), and leads to efficient approximation algorithms. Recently, it is explored to solve many data mining [10] and machine learning [2] problems. Here, we explore the submodular property for a new problem of monitoring social media, and present the following theorem as our finding.

THEOREM 5.2. The function U(K') in the keyword selection problem is a monotonic submodular function.

PROOF. First, we show U(K') is a monotonic function. Specifically, $U(K_1) \leq U(K_2)$ for all $K_1 \subset K_2 \subset K$, since adding any keyword k to K_1 can only increase its coverage. Second, we show that $U(K_1 \cup \{k\}) - U(K_1) \geq U(K_2 \cup$

 $\{k\}$) – $U(K_2)$ for all $K_1 \subset K_2 \subset K$.

$$\begin{split} &U(K_1 \cup \{k\}) - U(K_1) =^1 |(\cup_{k_i \in K_1} C(k_i) \cup C(k)) - \cup_{k_i \in K_1} C(k_i)| \\ &= ^2 |(T - \cup_{k_i \in K_1} C(k_i)) \cap C(k)| \ge^3 |(T - \cup_{k_i \in K_2} C(k_i)) \cap C(k)| \\ &= ^4 |(\cup_{k_i \in K_2} C(k_i) \cup C(k)) - \cup_{k_i \in K_2} C(k_i)| = ^5 U(K_2 \cup \{k\}) - U(K_2) \end{split}$$

At step 2, we apply $(A \cup B) - A = (U - A) \cap B$, where U is the universe, $A \subset U$, and $B \subset U$. At step 3, since $K_1 \subset K_2$, $\cup_{k_i \in K_1} C(k_i) \subset \cup_{k_i \in K_2} C(k_i)$ and $T - \cup_{k_i \in K_2} C(k_i) \subset T - \cup_{k_i \in K_1} C(k_i)$. \Box

Thus, we model our problem as maximizing a monotonic submodular function U(K') under two constraints, 1) the cardinality constraint $|K'| \leq M$, and 2) the budget constraint $P(K') = \sum_{k_i \in K'} |V(k_i)| \leq B$.

This is a non-trivial problem because greedy algorithms are only proved to work for maximizing a submodular function under either the cardinality constraint [15] or the budget constraint [23]. Alg. 3 and Alg. 4 are the corresponding greedy algorithms. The combination of two constraints makes both algorithms fail, since the result of the algorithm for one constraint may violate the other constraint. We note that the problems [10, 2] explored in data mining or machine learning are all associated with one constraint.

Only until recently, theoretical computer scientists develop a randomized approximation algorithm MLC [11] for maximizing a submodular function with multiple constraints with a $(1 - \epsilon)(1 - e^{-1})$ approximation by expectation for a given constant ϵ . However, MLC is hardly applied to our setting, as it has a high order in its polynomial complexity (*e.g.*, it has to solve several linear programming problems), and the result is non-deterministic.

Greedy Algorithm As our second contribution, we develop an efficient algorithm and show its approximation rate. Our intuition is that we can relax our problem to the problem with the budget constraint first, which we solve with a greedy algorithm (Alg. 4), and then handle the cardinality constraint only if the returned solution of the relaxed problem violates it. Alg. 5 shows our algorithm. It considers the budget constraint first and calls Alg. 4, which iteratively selects useful keywords based on the marginal usefulness ratio in a greedy way. If the returned solution K' of Alg. 4 satisfies the cardinality constraint, our algorithm returns K' as the solution. Otherwise, it handles the cardinality constraint via selecting the M keywords that have the maximum usefulness from K'. This can be viewed as a problem of maximizing the submodular function under the cardinality constraint. Thus, it calls Alg. 3, which selects keywords based on its *marginal usefulness*, and returns its result as the solution.

Complexity Now we analyze the complexity of Alg. 5. Both routines (Alg. 3 and Alg. 4) greedily select keywords one by one. At most B and M keywords are selected in Alg 4 and Alg. 3. To select a keyword, it needs to measure the weights for at most |K| keywords, and the weight of a keyword requires at most O(|T|) comparisons, where |T| is the size of the corpus. Thus, its complexity is O((M + B)|K||T|), which is much more efficient than the exponential algorithm, whose complexity is $O(|T|K^M)$.

Algorithm 3 CardinalityConstraint(M,T,K)

 $\begin{array}{l} K' = \{\}; \\ \text{for } a = 1 \rightarrow M \text{ do} \\ & \text{let } k = argmax_{k_i \in K-K'} U(\{k_i\} \cup K') - U(K'); \\ & K' = K' \cup \{k\}; \\ \text{end for} \\ & \text{return } K'; \end{array}$

Algorithm 4 BudgetConstraint(B,T,K)

$$\begin{split} &K' = \{\}; \\ &\text{let } best = argmax_{k_i}U(k_i) \text{ subject to } P(\{k_i\}) \leq B; \\ &\text{while true do} \\ &\text{let } k = argmax_{k_i \in K - K'} \frac{U(\{k_i\} \cup K') - U(K')}{P(\{k_i\} \cup K') - P(K')} \text{ subject to } \\ &P(\{k_i\}) + P(K') \leq B; \\ &\text{if } (k \text{ does not exist}) \text{ break}; \\ &K' = K' \cup \{k\}; \\ &\text{end while} \\ &\text{return } argmax_{K'_{best}} \in \{\{best\}, K'\}} U(K'_{best}) \end{split}$$

Algorithm 5 GreedyApproximation(B,T,M,K) K' = BudgetConstraint(B,T,K);if $|K'| \le M$ return K';else return CardinalityConstraint(M,T,K');

Approximation Rate Further, we analyze the approximation rate of our algorithm with the following theorem.

THEOREM 5.3. Alg. 5 achieves an approximation rate at least $\frac{M}{|\mathcal{O}'_B|}(1-e^{-1})^2$, where $|\mathcal{O}'_B|$ is the number of keywords returned by Alg 4.

PROOF. The proof is based on the intuition. First, we denote the optimal solutions for maximizing the function U under both constraints and only the budget constraint as \mathcal{O} and \mathcal{O}_B , respectively. As \mathcal{O} is the solution with an additional constraint, we have $U(\mathcal{O}_B) \geq U(\mathcal{O})$. Second, we denote the solution returned by Alg 4 as \mathcal{O}'_B . As shown in [23], $U(\mathcal{O}'_B) \geq (1 - e^{-1})U(\mathcal{O}_B)$. Thus, if \mathcal{O}'_B satisfies the cardinality constraint, we have $U(\mathcal{O}'_B) \geq (1 - e^{-1})U(\mathcal{O}_B) \geq (1 - e^{-1})U(\mathcal{O})$. Otherwise, we run Alg 3. We denote the result of the optimal M keywords in \mathcal{O}'_B as \mathcal{O}_M . As \mathcal{O}_M is the optimal set of M keywords in \mathcal{O}'_B , we have $U(\mathcal{O}_M) \geq \frac{M}{|\mathcal{O}'_B|}U(\mathcal{O}_{B'})$. As shown in [15], Alg 3 returns a $(1 - e^{-1})$ approximation to $U(\mathcal{O}_M)$, and thus a $\frac{M}{|\mathcal{O}'_B|}(1 - e^{-1})^2$ approximation to $U(\mathcal{O})$. \Box

We note that, although the approximation rate is lower than MLC in theory, as our experiments will show, our algorithm is accurate in practice. When the budget is small, as keywords usually have large volumes and the budget constraint is easily to be violated, our algorithm rarely goes to the second routine. Even if it goes to the second routine, $|\mathcal{O}'_B|$ is not much larger than M. When the budget is large, our algorithm first finds a large set of useful keywords from candidates and then selects M-best keywords from those useful ones, which performs similarly as the M-best keywords selected from all candidates without the budget constraint. We can also improve the approximation rate. Since we can estimate it with Theorem 5.3, for the rare cases that have rates lower than a threshold $C(1 - e^{-1})$, where Cis a constant, we can call MLC [11] as backup to find accurate results. Thus, our algorithm can have an approximation rate of $C(1 - e^{-1})$.

6. EXPERIMENTS

6.1 Experiment Setup

Experiment Settings To fully evaluate ATM, we conduct experiments in the following two settings.

Fixed Corpus We first conduct experiments on a pre-crawled Twitter corpus T to fully evaluate ATM (and other baselines). We collect billions of tweets with the sample API, and use a subset of 5 million English tweets as our corpus. We use a fixed corpus instead of the Twitter stream for two reasons. First, with a fixed corpus, to which we have complete access, we can evaluate ATM with different configurations (e.g., different sets of samples). Second, with a fixed corpus, we can isolate the dynamics of the Twitter stream and compare experiments executed at different time. In this setting, we assume that T is all the tweets and we select keywords to cover target tweets R in T. We construct candidate keywords K based on all unigrams in T. To get meaningful keywords, we remove stop words (e.g., "the"), common Twitter words (e.g., "rt", which means retweet), and infrequent words (e.g., misspelled words). Finally, K contains about twenty thousand keywords.

Twitter Stream We also conduct experiments on the Twitter stream. Although we cannot fully evaluate ATM on the stream due to our limited access (e.g., we cannot compare many algorithms simultaneously, as Twitter limits the number of simultaneous connections for a user), the experiments are important to show ATM's performance in practice. In this setting, we monitor target tweets iteratively. In each iteration, we sample tweets from the stream, select keywords based on the samples, and track target tweets with the keywords. We tune the iteration length l from 30 mins to 4 hours and use the best one (*i.e.*, 2 hours). We also update candidate keywords K iteratively via adding all meaningful terms in the samples of each iteration.

Classifiers To show that ATM works for any classifier, we evaluate it with classifiers of two topics, 1) crime/disaster [12, 21] and 2) *sport*. We obtain a classifier f of a topic in the following steps. First, we define different types of features (refer [12] for detailed features), including 1) word features and 2) other additional features (*e.g.*, whether a tweet is from a news agent). Then, we label a set of tweets for training, and train classifiers with different classification models. Finally, we select the best one to use.

We also evaluate ATM (and other baselines) using different classifiers for *crime/disaster*. Here, we emphasize that our focus is not designing classifiers. Instead, we aim to show that ATM can take any classifier as input and monitor target tweets for it. **Baseline Methods** To show that ATM advances existing methods, we compare it with three kinds of baselines.

- BaseS monitors target tweets for a topic using the sample API without any keyword. It is used in many existing social media based systems [14, 18]. However, as it samples 1% of tweets, it only retrieves about 1% of target tweets. We use it as a baseline to motivate the need for topic-focused monitoring.
- BaseM monitors target tweets for a topic using the *filter* API with a set of manually selected keywords. It is the most commonly used approach for focused monitoring [21, 26]. However, as we have discussed in Sec. 1, it has many limitations. We evaluate it to show its limitations and motivate our automatic approach. In our experiments, we obtain the keywords by asking 10 cs students to work together and select a ranked list of 20 keywords for each topic. We show them in our case studies.
- BaseH monitors target tweets for a topic using the filter API with a set of heuristically selected keywords. We compare three heuristic methods proposed in the literature. We use BaseH to refer all the three methods.
 - BH-1 is proposed to select keywords for monitoring target tweets for a classifier [12]. It weighs a keyword k according to $\frac{|C(k)|+\alpha}{|V(k)|-|C(k)|+\beta}$, where α and β are priors to penalize rare keywords, and selects M keywords according to their weights. We tune α and β from 1 to 200, and use the best values.
 - BH-2 is a probabilistic method [6] for finding relevant hashtags from relevant tweets of a topic. We use it to select keywords from target tweets of a classifier. Specifically, it estimates a language model θ_R (*i.e.*, a multinomial distribution over keywords K) for target tweets R and a language model θ_k for each keyword k based on the tweets containing k, and ranks k according to the negative KL divergence between θ_R and θ_k , denoted as $-D_{KL}(\theta_R || \theta_k)$.
 - BH-3, called Robertson-Sparck-Jones weight, is proposed to select keywords for finding relevant documents for a query [20], and has been widely used for finding relevant keywords in other settings [1]. It weighs a keyword k by log $\frac{(|C(k)|+0.5)/(|R|-|C(k)|+0.5)}{(|V(k)|-|C(k)|+0.5)/(|T|-|V(k)|-|R|+|C(k)|+0.5)}$

Our Configurations To fully evaluate ATM, we test ATM with different configurations. First, to show that ATM works for different cardinality (M) and budget (B) constraints, we evaluate ATM on different M and B. Second, to validate that ATM collects unbiased samples, we evaluate ATM on the samples collected by three sampling methods, 1) standard uniform sampling (ATMu), 2) biased sampling (ATMb), and 3) our random walk based sampling (ATMr). ATMb uses the filter API with a set of randomly selected keywords to get samples, so the samples are biased to the tweets containing the keywords. Third, to show the advantages of our iterative framework, we evaluate ATM with different iteration lengths (l) and compare ATM with a static approach.

Measure To measure the effectiveness of a method, we report the "coverage" of its selected keywords K'. In the fixed corpus setting, as the total number of target tweets is known, we report the percentage of target tweets covered by K', named as *c*-rate. In the Twitter stream setting, as we do not have the total number of target tweets to normalize to, we report the number of target tweets covered by K', named

Method	BaseS	BaseM	BH-1	BH-2	BH-3	ATM
C-Rate	0.01	0.41	0.59	0.65	0.33	0.84

Figure 2: ATM vs. Baselines for Crime/Disaster

as *c-size*. We also report the number of tweets collected by K', named as *p-cost*, to measure its post-processing costs P(K'). Here, we clarify that as our goal is to maximize the number of target tweets covered by K' under the two cost constraints, *c-rate* (or *c-size*), which represents the "recall" in IR, is the the most meaningful measure in our setting. Other measures like "precision" (*i.e.*, the percentage of target tweets in the collected tweets) are not suitable, because algorithms with high precisions may not fully utilize *B* budgets with *M* keywords and collect only few target tweets, which are not desirable for our problem. In addition, to evaluate the efficiency of a method, we report the average time of 5 repeated runs in terms of seconds.

6.2 Experiment Results

Now, we present our experiment results. we first evaluate ATM and the baselines on the fixed corpus. Then, we show their performances on the Twitter stream. Finally, we give some case studies.


6.2.1 Fixed Corpus Setting

In this setting, we conduct the following experiments to fully evaluate ATM. First, we compare ATM with the baselines to show that 1) ATM *outperforms* all the baselines for different topics. Second, we evaluate ATM with additional configurations, including different constraints, sampling methods and iteration lengths, to show that ATM can 2) handle *various constraints*, 3) collect *unbiased* samples, and 4) take advantages of *iterations*. Third, we report the efficiency of ATM to show that 5) ATM is *efficient*.

To rule out the impacts of different samples or iteration lengths in selecting keywords K', we estimate U(K') and P(K') based on the entire T for most of the experiments, except those experiments that compare sampling methods or iteration lengths.

ATM vs. Baselines First, we show the performances of ATM and the baselines for *crime/disaster* in Fig. 2. Here, we set M to 20, as *BaseM* only selects 20 keywords. Further, since all the baselines do not consider the budget constraint, we set B to a large value (*e.g.*, a number larger than the corpus size) to reduce the impacts of the budget constraint for ATM. This configuration represents a very useful scenario, which selects M keywords with a large budget B.

We have the following observations. First, BaseS performs the worst, as it randomly samples only 1% of all tweets. It clearly suggests that we should use a topic-focused approach instead of collecting random samples generally. Second, BaseM greatly improves BaseS, which clearly shows the advantage of monitoring target tweets with well selected keywords. Third, BH-1 and BH-2 further improve BaseM. It indicates that it is possible to select good keywords automatically. Here, BH-3 performs worse than BaseM, because its heuristic is biased to very specific keywords. BH-1 uses α and β to punish those keywords and improves BH-3. BH-2 further improves BH-1, as it uses the similarity between two language models to select general and useful keywords. Fourth, ATM performs the best, as it is designed to find the optimal set of keywords that together have the maximum coverage of target tweets.



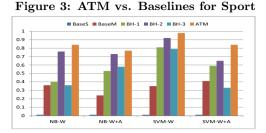


Figure 4: ATM vs. Baselines for Different f.

Classification Function Next, we validate that ATM outperforms the baselines for any given classifier f. Here, we use the same M and B as the previous experiment.

We first show the performances of ATM and the baselines for *sport* in Fig. 3. The results confirm the above findings. E.g., ATM significantly outperforms all the baselines.

Further, we compare their performances for four different classifiers of *crime/disater* in Fig. 4. The classifiers are trained with two models (NB and SVM) on word (W) and other additional (A) features (*e.g.*, social features). The results show that ATM performs the *best* for all the classifiers. Specifically, for *NB-W* and *SVM-W*, which only use word signals, ATM covers most target tweets with only 20 keywords, as it successfully reveals the important keyword signals used by the classifiers. For *NB-W+A* and *SVM-W+A*, which use additional social signals to accurately determine target tweets, ATM might not cover all target tweets with only 20 keywords but still performs much better than the baselines. Note that, as different classifiers predict target tweets differently, it is meaningless to compare performances across them.

Thus, we can safely conclude that ATM performs the best for any given f.

Cardinality Constraints Next, we demonstrate that ATM outperforms the baselines for different constraints. Since the baselines cannot model the budget constraint, we evaluate them with different cardinality constraints (M) in Fig. 5. ATM outperforms the baselines for any M. Specifically, 1) ATM selects keywords of any large size, while *BaseM* uses a limited number of keywords, as it is difficult for human to select many keywords. 2) ATM is better than *BaseH* for any M, because *BaseH* selects keywords individually while ATM optimizes a set of keywords.

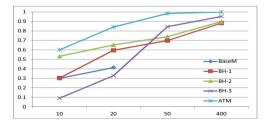


Figure 5: ATM vs. Baselines for Different MDifferent Configurations Then, we fully evaluate ATM with different configurations.

Cardinality Constraints First, we evaluate ATM with different cardinality constraints M (from 10 to 400) and a small budget constraint B (30K) in Fig. 6. This experiment is different from the previous one as it uses a small B to represent

	M	10	20	50	400
	C-Rate	0.37	0.48	0.57	0.58
	P-Cost	14429	23650	28343	29999
	6. AT	M with	Diffor	ont M	nd B -

$\begin{array}{ c c c c c c c c c c c c c c c c c c c$	Figure 6: ATM with Different M and $B = 30000$									
		В	20000	30000	40000	50000				
P-Cost 17983 23650 32923 41856		C-Rate	0.39	0.48	0.62	0.75				
		P-Cost	17983	23650	32923	41856				

Figure 7: ATM with Different B and M = 20

the case that we have to limit post-processing costs. The results show that ATM handles cardinality constraints well with a small budget B. ATM's *c-rate* increases as M increases, since ATM can take advantage of additional keywords, but it does not change much from M = 50 to M = 400, as the selected keywords reach the bottleneck of B.

Budget Constraints Second, we show the results of ATM with different budget constraints B (from 20K to 50K) and a moderate M(20) in Fig. 7. The results show that ATM can handle budget constraints well. Specifically, its *p*-costs are all under the given B and its *c*-rate increases as B increases. Sampling Algorithm Third, we evaluate our sampling algorithm. To enable evaluation, we simulate the sample and filter APIs in the fixed corpus according to their specifications described in Sec 3. We use three sampling algorithms, uniform sampling (ATMu), biased sampling (ATMb), and our random walk based sampling (ATMr) to collect different numbers of samples from T, and report the performances of the keywords selected based on them in Fig. 8. We set M=20, and B to a large value (*i.e.*, the corpus size). The results shows that, 1) the performance of ATMu increases as the sample size increases, which validates that we need sufficient samples for accurate estimation: 2) ATMu outperforms ATMb significantly on different numbers of samples, which validates that we need unbiased samples for estimation; and 3) ATMr performs similarly to ATMu, which suggests that ATMr is a *uniform* sampler like ATMu.

Iteration Lengths Fourth, we evaluate ATM with different iteration lengths l and compare ATM with a static approach. To enable evaluation, we partition our corpus into about 80 units (hours) according to tweets' time stamps. We set lto different numbers of units. Like in the Twitter stream, we select keywords based on the tweets in the i^{th} iteration and use the keywords to monitor in the $i + 1^{th}$ iteration. We set M to 20 and B to the corpus size of an iteration. Fig. 9 shows the overall c-rates of ATM with different l. The results validate our analysis in Sec. 3. When l is small (e.g., 0.1 hour), the *c*-rate of ATM is low, because there are not sufficient samples for accurate estimation in short iterations. When l becomes very large (e.g., 24 hours), the performance decreases, because long iterations cannot capture the dynamics of the Twitter stream well. ATM performs the best when l is 2 hours. We also compare ATM with a static approach BaseM, which keeps using the manually selected

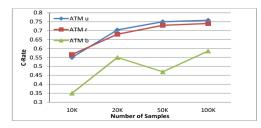


Figure 8: ATM with Different Sampling Algorithms

	Units	0.1	0.5	1	2	4	12	24
[C-Rate	0.73	0.84	0.87	0.90	0.88	0.84	0.74

Figure 9:	\mathbf{ATM}	\mathbf{with}	Different	Iteration	Lengths
-----------	----------------	-----------------	-----------	-----------	---------

Method	BH-1	BH-2	BH-3	ATM
Time (sec)	1.67	247.12	1.68	23.68

Figure 10: Efficiency of ATM and Baselines.

keywords. The *c*-rates of BaseM is 0.41, and ATM greatly improves it by 49%.

Efficiency Finally, we show the efficiency of ATM on a moderate computer (4GB Memory and Intel i7-2640M 2.8Ghz CPU). Since the efficiency of our sampling algorithm depends on Twitter APIs, we evaluate it in the Twitter stream setting and focus on the selection algorithm here.

First, we report the efficiency of ATM and the baselines in Fig. 10. Since *BaseS* does not select keywords and *BaseM* selects keywords manually, we compare ATM with *BaseH*. We set M and B as the first experiment. The results show that 1) ATM is efficient, which takes only 23 seconds to process a large corpus with 5M tweets and 26K candidate terms, and 2) while ATM is less efficient than *BH-1* and *BH-3*, it is much more efficient than *BH-2*, which is the best baseline in Fig. 2. *BH-1* and *BH-3* are more efficient than ATM because they measure keywords' weights only once but ATM updates the weights iteratively. ATM is more efficient than *BH-2*, because ATM weighs keywords with an easy-to-compute measure but *BH-2* uses a complex formula.

Then, we show the efficiency of ATM with different constraints in Fig. 11. First, we analyze the efficiency with different B and a fixed M. The results show that 1) the running time increases as B increases, since ATM uses additional loops in its first step (Alg. 4) to select keywords when B increases, and 2) such increases are sub-linear, because each selected keyword can take many budgets instead of one. Then, we analyze the efficiency with different M and a fixed B. The running time increases insignificantly as Mincreases, because, after running the first step (Alg. 4), only a limited number of keywords are selected, and the second step (Alg. 3) of ATM takes a small amount of time to select M keywords from them.

Further, we show ATM's efficiency on corpora of different sizes in Fig. 12. We set B to the corpus size and M = 20. The results show that the running time increases linearly with the size and ATM only takes seconds for processing 400K tweets. Thus, ATM is efficient and scalable for a big corpus like the Twitter stream.

6.2.2 Twitter Stream Setting

We first report ATM's effectiveness on the Twitter stream for *crime/disaster* to demonstrate that ATM is effective in practice. We set l to 2 hours, M to 20, and B to 140K (the number of the tweets collected by *BaseS* in an iteration). Fig. 13 shows their average *c-sizes* and *p-costs* per hour. The results confirm our findings from the previous setting. *E.g.*, ATM has a large improvement over all the baselines and it costs even less than *BaseM* and *BH-2*. *BH-3* is low, because it only selects specific keywords.

M = 20	B = 20K	B = 40K	B = 80K	B = 120K
Time (sec)	1.65	1.94	2.97	3.32
B = 40K	M = 10	M = 20	M = 50	M = 400
Time (sec)	1.90	1.94	1.96	2.04

Figure 11: Efficiency with Different M and B

Size	100k	200k	300k	400k
Time (sec)	4.66	5.42	6.19	6.69

Figure 12: Efficiency on Different Sample Sizes

Method	BaseS	BaseM	BH-1	BH-2	BH-3	ATM
C-Size	309	11962	4292	12373	1564	17760
P-Cost	70291	33750	10804	38349	3628	33186

Figure 13: ATM vs. Baselines on Twitter Stream

We then evaluate ATM's efficiency on the Twitter stream. Since we have evaluated the selection algorithm in the previous setting (Fig 10), we focus on the sampling algorithm ATMr. We compare ATMr with the only available random sampling method for the Twitter stream (*i.e.*, the sample API). Fig. 14 shows how many *additional* samples (besides what returned by calling the *sample* API from a single machine) each method collects with different hours. The results show that 1) running ATMr on a single machine collects about 30K additional samples per hour, which speeds up the sample API by 1.4 times (the sample API returns 70K samples per hour), 2) calling the sample API from different machines (*i.e.*, 2^* sample) does not provide any additional sample, and 3) running ATMr in parallel can scale up the efficiency (e.g., 2^* ATMr collect 1.96 times as many additional samples as ATMr does). The results demonstrate that our algorithm can help to collect additional samples, which is beyond the limit of the sample API. We note that our implementation follows all Twitter APIs service's rules [25]. (e.g., an instance sends an API request every 25 seconds).

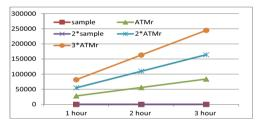


Figure 14: Efficiency of Sampling Algorithms

6.2.3 Case Study

We first give the top five keywords selected by each method in the fixed corpus setting in Fig. 15. We can see that all the methods choose topic-related keywords (*e.g.*, "traffic", "kill"). As all keywords look meaningful, it is difficult for human to select the optimal set, which motivates our optimization based approach. We can also find why BH-2 is better than BH-3. BH-2 selects general and useful keywords (*e.g.*, "kill"), while BH-3 selects specific keywords (*e.g.*, "shoplifter"). In addition, the results illustrate that ATM indeed performs the best. *E.g.*, it ranks "traffic", which is the most useful keyword in the corpus, at the top,

Fig. 15 also gives the keywords selected by each method based on the Twitter stream setting (on 10/30/2012). First, we can see that ATM keeps keywords *up-to-date* via selecting keywords based on recent tweets. It rates "hurricane" as the top one, since hurricane Sandy hit New York in late Oct, and rates "earthquake" in top 5, as an earthquake struck Canada on Oct 28. All such keywords can hardly be predicated by experts or discovered by a static approach. Second, ATM selects more meaningful words than the baselines. *E.g.*, the words selected by *BaseH* are less informative (*e.g.*, *BH-1*

BaseM	BH-1	BH-2	BH-3	ATM				
		Fixed Corpus						
kill	burglary	fire	publicity	traffic				
shoot	suspect	traffic	shoplifter	kill				
fire	hazard	kill	warning	rob				
traffic	warning	police	robbery	suspect				
police	traffic	warning	traffic	firefighter				
		Twitte	er Stream					
kill	warning	hurricane	severe	hurricane				
shoot	flood	warning	harzard	kill				
fire	murder	flood	warning	fire				
traffic	rob	sandy	assault	earthquake				
police	cocaine	robbery	firefighter	traffic				

Figure 15: Examples of ATM and Baselines

Iteration 8	Iteration 9	Iteration 10	Iteration 11
25%	20%	25%	20%
flood $(+)$	stabbed $(+)$	shot $(+)$	fatal(+)
heroin(+)	earthquake(+)	tsunami (+)	death $(+1)$
assault(+)	injuries (+)	investigate $(+)$	injured $(+)$
hurricane (-)	robbed (-)	stabbed(-)	earthquake(-)
severe(-)	assault(-)	heroin(-)	brush (-)
injuries(-)	police (-)	injuries(-)	investigate(-)

Figure 16: Keyword Changes in Each Iteration

uses "flood" instead of "hurricane") and less complete (e.g., BH-2 misses "earthquake") than those selected by ATM.

Further, we show how ATM updates keywords iteratively during a one-day period (*i.e.*, 05/09/2013). We set the iteration length to 2 hours and select 20 keywords every iteration. Fig. 16 shows iterations 8-11. The second row shows the percentages of *new* keywords in each iteration, and the third row gives examples of newly added (+) and retired (-) keywords in each iteration. We can clearly see that more than 20% keywords are updated to capture new content. *E.g.*, as users frequently discuss "heroin" related news (*e.g.*, "cops look to link heroin busts") initially, "heroin" is used. After four hours, when users talk more about "tsunami" (*e.g.*, "tsunami hit Malaysia"), "tsunami" is picked.

7. CONCLUSION

In this paper, we study the task of monitoring target tweets for a topic with Twitter APIs, which is important to many social media based applications. We make the following contributions to the task. First, we propose AT-M framework, which enables monitoring target tweets in an optimal and continuous way. Second, we develop a tweet sampling algorithm, which enables collecting additional random tweets from the Twitter stream with the limited and biased APIs. The algorithm is useful for many settings that need more than 1% tweets. Third, we develop a keyword selection algorithm, which finds a set of keywords that have a near-optimal coverage under two constraints in polynomial time. Forth, we conduct extensive experiments to evaluate ATM and demonstrate that ATM covers most target tweets for a topic and greatly improves all the baseline methods.

8. **REFERENCES**

- E. Agichtein and L. Gravano. Querying text databases for efficient information extraction. In *ICDE*, pages 113–124, 2003.
- [2] F. R. Bach. Structured sparsity-inducing norms through submodular functions. In NIPS, pages 118–126, 2010.
- [3] Z. Bar-Yossef and M. Gurevich. Random sampling from a search engine's index. J. ACM, 55(5):24:1–24:74, Nov. 2008.

- [4] M. Boanjak, E. Oliveira, J. Martins, E. Mendes Rodrigues, and L. Sarmento. Twitterecho: a distributed focused crawler to support open research with twitter data. In WWW Companion, pages 1233–1240, 2012.
- [5] S. Chakrabarti, M. van den Berg, and B. Dom. Focused crawling: A new approach to topic-specific web resource discovery. *Computer Networks*, 31(11-16):1623–1640, 1999.
- [6] M. Efron. Hashtag retrieval in a microblogging environment. In SIGIR, pages 787–788, 2010.
- [7] M. Hurst and A. Maykov. Social streams blog crawler. In *ICDE*, pages 1615–1618, 2009.
- [8] P. G. Ipeirotis, L. Gravano, and M. Sahami. Qprober: A system for automatic classification of hidden-web databases. ACM TOIS, 21:1–41, 2003.
- [9] L. Katzir, E. Liberty, and O. Somekh. Estimating sizes of social networks via biased sampling. In WWW, pages 597–606, 2011.
- [10] D. Kempe, J. Kleinberg, and E. Tardos. Maximizing the spread of influence through a social network. In *KDD*, pages 137–146, 2003.
- [11] A. Kulik, H. Shachnai, and T. Tamir. Maximizing submodular set functions subject to multiple linear constraints. In SODA, pages 545–554, 2009.
- [12] R. Li, K. H. Lei, R. Khadiwala, and K. C.-C. Chang. Tedas: A twitter-based event detection and analysis system. In *ICDE*, pages 1273–1276, 2012.
- [13] L. Lovsz. Random Walks on Graphs: A Survey, 1993.
- [14] M. Mathioudakis and N. Koudas. Twittermonitor: trend detection over the twitter stream. In SIGMOD, pages 1155–1158, 2010.
- [15] G. L. Nemhauser, L. A. Wolsey, and M. L. Fisher. An analysis of approximations for maximizing submodular set functions. *Mathematical Programming*, 14:265–294, 1978.
- [16] C. Olston and M. Najork. Web crawling. Foundations and Trends? in Information Retrieval, 4(3):175-246, 2010.
- [17] L. Page, S. Brin, R. Motwani, and T. Winograd. The pagerank citation ranking: Bringing order to the web. Technical Report 1999-66, Stanford InfoLab, November 1999.
- [18] S. Petrović, M. Osborne, and V. Lavrenko. The edinburgh twitter corpus. In Workshop on Computational Linguistics in a World of Social Media, pages 25–26, 2010.
- [19] X.-H. Phan, L.-M. Nguyen, and S. Horiguchi. Learning to classify short and sparse text & web with hidden topics from large-scale data collections. In WWW, pages 91–100, 2008.
- [20] S. E. Robertson and S. K. Jones. Relevance weighting of search terms. *Journal of the American Society for Information Science*, 27(3):129–146, 1976.
- [21] T. Sakaki, M. Okazaki, and Y. Matsuo. Earthquake shakes twitter users: real-time event detection by social sensors. In WWW, pages 851–860, 2010.
- [22] T. Sprenger. Tweettrader.net: Leveraging crowd wisdom in a stock microblogging forum. In *ICWSM*, pages 663–664, 2011.
- [23] M. Sviridenko. A note on maximizing a submodular set function subject to a knapsack constraint. Oper. Res. Lett., 32(1):41–43, 2004.
- [24] A. Tumasjan, T. Sprenger, P. Sandner, and I. Welpe. Predicting elections with twitter: What 140 characters reveal about political sentiment. In AAAI conference on weblogs and social media, pages 178–185, 2010.
- [25] Twitter. Streaming apis documentation. https://dev.twitter.com/docs/streaming-apis, 2012.
- [26] X. Wang, F. Wei, X. Liu, M. Zhou, and M. Zhang. Topic sentiment analysis in twitter: a graph-based hashtag sentiment classification approach. In *CIKM*, pages 1031–1040, 2011.
- [27] Wikipedia. Binomial proportion confidence interval. http://en.wikipedia.org/wiki/Binomial_proportion_ confidence_interval, Oct 2012.