GignoMDA - Exploiting Cross-Layer Optimization for Complex Database Applications

Dirk Habich Dresden University of Technology Database Technology Group 01099 Dresden, Germany

dirk.habich@tudresden.de Sebastian Richly Dresden University of Technology Software Engineering Group 01099 Dresden, Germany

sebastian.richly@tudresden.de Wolfgang Lehner Dresden University of Technology Database Technology Group 01099 Dresden, Germany

wolfgang.lehner@tudresden.de

ABSTRACT

Database Systems are often used as persistent layer for applications. This implies that database schemas are generated out of transient programming class descriptions. The basic idea of the MDA approach generalizes this principle by providing a framework to generate applications (and database schemas) for different programming platforms.

Within our GignoMDA project [3]—which is subject of this demo proposal—we have extended classic concepts for code generation. That means, our approach provides a single point of truth describing all aspects of database applications (e.g. database schema, project documentation, ...) with great potential for cross-layer optimization. These new cross-layer optimization hints are a novel way for the challenging global optimization issue of multi-tier database applications. The demo at VLDB comprises an in-depth explanation of our concepts and the prototypical implementation by directly demonstrating the modeling and the automatic generation of database applications.

1. INTRODUCTION

Relational database systems are often used as persistent layer for a vast range of applications, especially for multitier applications. A huge number of such small to mid-size database applications require similar data maintenance and retrieval activities. On the one hand, writing such kind of code is neither challenging nor free of errors. On the other hand, the global optimization of such applications is a very difficult task because required knowledge is normally hidden within the individual components of multi-tier applications.

The utilization of models has a long tradition in the software technology and has been standard procedure since the definition of UML. The *Model Driven Architecture* (MDA) approach [4, 7], coined by the Object Management Group, places the UML models in the center of the development

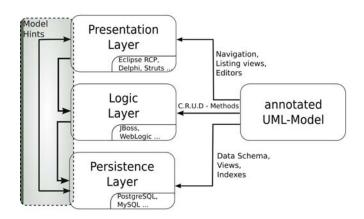


Figure 1: GignoMDA Approach

process of applications. One of the main goals of MDA is to separate software design from architecture and realization technologies design and architecture can be altered independently. The design addresses only the functional requirements while the architecture provides the infrastructure through which non-functional requirements like scalability, reliability and performance are realized. From the architecture-independent UML model, various architecturespecific models and program codes can be derived.

GignoMDA is based on the Model Driven Architecture approach and extends well-known methods for code generation through targeted control based on a central application specification. Not only does our GignoMDA approach enable a central and initially implementation- and architectureinvariant description of database applications, but we also attempt to allow for an optimized implementation. In order to deal with the challenging global optimization issue of multi-tier database applications, we extend the MDA concept for the description of functional dependencies and specification techniques for the implicit and explicit modeling of optimization hints as non-functional properties. These nonfunctional properties provide a novel way for cross-layer optimization steps, which is not possible within the regular software development process. With the optimization hints in the model, we are able to derive different optimization strategies for different architectures, and therefore we are

Permission to copy without fee all or part of this material is granted provided that the copies are not made or distributed for direct commercial advantage, the VLDB copyright notice and the title of the publication and its date appear, and notice is given that copying is by permission of the Very Large Data Base Endowment. To copy otherwise, or to republish, to post on servers or to redistribute to lists, requires a fee and/or special permission from the publisher, ACM.

VLDB '06, September 12-15, 2006, Seoul, Korea.

Copyright 2006 VLDB Endowment, ACM 1-59593-385-9/06/09

confirm with the general MDA concept.

To put it in a nutshell, we present our GignoMDA approach, which is illustrated in Figure 1, by providing contributions in the following areas: (i) New annotations for UML models, so that these models are the center of database application development steps addressing software design and optimization issues of multiple layers, (ii) explicit and implicit hints as the foundation for cross-layer optimization techniques, especially for deriving physical database design decisions, and (iii) prototypical realization as proof-of-concept of all proposed UML annotations and optimization hints based on the AndroMDA framework [1].

The rest of the paper is organized as follows: In Sections 2 and 3, we give a brief overview of our UML profile extensions and application interaction patterns. In Section 4, we present our optimization hints in more detail. The GignoMDA prototype and a detailed demonstration description is provided in Section 5. This paper ends with a conclusion and some future aspects in Section 6.

2. UML PROFILE EXTENSIONS

Since our GignoMDA project is based on the idea of the MDA approach [4,7], we start with a very short overview of MDA concepts. The MDA approach introduces a Platform-Independent Model (PIM), which is an abstract model of the software system that does not incorporate any implementation choice and which is mostly used to describe the business logic. Furthermore, the PIM can be extended by application designers to a "marked PIM", where the model elements are marked with (1) stereotypes to define their functionality within the application, and (2) tagged values to add additional information for the code generation process. The Platform-Specific Model (PSM), consisting of the target application platform, is derived from this PIM. That means, the UML model as PIM is the center of the MDA world, and the vision is to generate full-operational applications for different platforms from this single UML-based specification.

Nowadays, most database applications typically consist of three layers: (i) the presentation layer based either on Web technology or on a rich client platform (RCP), (ii) the business logic layer implementing the structure and the behavior of business objects, and (iii) the persistence layer implemented by a standard (mostly relational) database system. The current powerfulness of the UML model is not sufficient in the context of database applications, and therefore, we extend the PIM with the following concepts:

- 1. New stereotypes for all three layers; in particular, we integrate the modeling of the presentation layer in the whole process, which is totally missing in many approaches. With our extensions, we are able to design complete database applications and automatically generate full-operational applications from the model.
- 2. Moreover, we introduce new stereotypes enabling crosslayer optimization for database applications. These stereotypes are considered in the generation process and the resulting application is optimized regarding all layers.

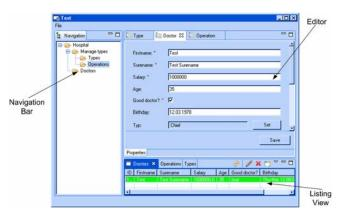


Figure 2: Fully Generated Eclipse-based Sample Application

3. New tagged values to annotate the UML model which is used in the UML2Code transformation. These new tagged values specify the utilization of the new stereotypes.

We illustrate the new GignoMDA design process and the subsequent generation process with the following database application, where we record doctors and their assigned surgeries within a hospital environment. This example application requires typical data maintenance and retrieval activities, as much as other database application do, and we do not consider further extended business logic. In this example, the presentation layer is an Eclipse-based [2] user-frontend (see Figure 2), which communicates via RMI with JBoss as business logic layer). The persistence layer is modeled via EJB and supports any relational database system. On this example database application, we evaluate several crosslayer optimization hints, which are described in Section 4.

We start with the frontend modeling, with the application frontend, as depicted in Figure 2, being divided into three major parts: *Navigation Bar, Listing View* and *Editor*. The navigation bar illustrates the overall structure of the application areas and provides the entry points to the listing views and individual editors for data maintenance. The navigation tree is defined by a UML use-case diagram. The hierarchy of the navigation node can be modeled by dependency connections between the use cases, annotated with a new stereotype.

The listing view comprises the result set of a database query, specified by an OCL constraint (see Section 3). The tabular view displays only those attributes of the underlying object which are annotated with the new stereotype <<FrontEnd-ListAttribute>> (see Figure 3) or included in the tagged value @client.view.table.columns.

The editor view provides a mechanism to view and manipulate individual records shown in the listing view. The appearance and the rules for updates of the attributes and all participating associations are controlled by the stereotype <<FrontEndEditorAttribute>> (see Figure 3). Additional information—e.g. the label caption—are specified by tagged values. Moreover, the user's input can be validated by given

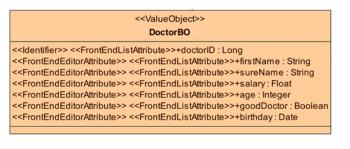


Figure 3: Sample Presentation Object

OCL constraints [5].

3. APPLICATION INTERACTION PATTERNS

Aside from the design of the frontend application, we also have to define the set of interactions between the different parts of the application by a UML activity graph. Figure 4 shows a sample interaction pattern. With the activity state RefreshDoctorView, the activation of a navigation node opens the listing view *DoctorView* by calling the method getAllDoctors. As can be seen in Figure 5, this <<FrontEndRefreshAction>>-method is part of the set of C.R.U.D. (acronym for the life cycle operations Create, Retrieve, Update, and Delete) methods associated with each business object manager element (i.e. class with the stereotype **<<Service>>**). These methods are either provided with default semantics (e.g. get all instances of the underlying business object for *getAllXXX*-methods) or replaced by methods with corresponding application-specific semantics. The presentation type of an activity state is set using the stereotypes <<FrontEndView>> and <<FrontEndEditor>>. Actions, like the opening of an editor or the deletion of an individual object, are modeled as transitions with the <<FrontEndAction>> stereotype.

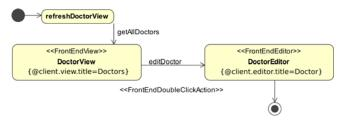


Figure 4: Activity Diagram

As already pointed out, the interaction patterns rely on methods which perform the application logic, i.e. which retrieve the underlying objects in the simplest case. For the ongoing example, Figure 5 shows all necessary model elements which are part of the logic layer for a specific entity, i.e. a Doctor object.

All C.R.U.D. methods of an entity used by the editor or listing views are supposed to be defined within an object marked as **<<Service>>**-object.

For example, operations with the stereotype **<<FrontEnd-CreateAction>>** will be implemented as a create method with standardized behavior according to the EJB specifi-

<<Service>> DoctorMgr

<<FrontEndRefreshAction>>+getAllDoctors(): Collection <<FrontEndUpdateAction>>+updateDoctor(doctorBO : DoctorBO) <<FrontEndDeleteAction>>+deleteDoctor(doctorBO : DoctorBO) <<FrontEndCreateAction>>+createDoctor(doctorBO : DoctorBO)

Figure 5: Sample Service

cation. Furthermore, every retrieve operation must match a <<FinderMethod>> method of the referenced entity—via <<EntityRef>>. The specific semantic of this method, e.g. the corresponding query, can be defined by an OCL constraint, or by using the new tagged value @persistence. operation.query.

The generated application features only the functionality described in the UML model which normally encompasses standard functions for data maintenance and data retrieval. Moreover, the GignoMDA prototype provides options for projects with advanced claims on their applications, because almost every generated (Java) class implements a generated interface. Using the behavioral pattern template method or strategy, it is possible to integrate one's own code or change the behavior of existing functions. Therefore, GignoMDA is starting framework for ongoing database application development.

4. MODEL HINTS

In addition to frontend and application patterns, the underlying database objects have to be modeled. The major aspects of data modeling are already provided by UML, and classes with the stereotype <<Entity>> correspond to database objects. Additional aspects are (1) check constraints or triggers, which are modeled through OCL constraints and (2) database indexes for several attributes modeled through corresponding tagged values.

Within our GignoMDA project, we exploit the fact that the design and the potential content of the database have an impact on the presentation layer and vice versa by introducing the concept of *model hints*. For example, the application designer—usually supported by the domain expert may specify the number of expected instances of objects or attributes already during the design phase. Such hints result in changes of the default behavior of the application (e.g. prompting for a search dialog to avoid mass loading when activating the listing view) and in additional DDL operations with respect to underlying database systems (e.g. enabling partitioning). Hints, in general, are therefore a central mechanism for cross-layer optimizations in large applications. Within the GignoMDA project, we distinguish two kinds of model hints:

• Explicit Hints: Explicit hints are added by the application designer via stereotypes or tagged values. An explicit hint annotates a model element with a specific role or trait. For example, the stereotype <<Lookup-Entity>> tells the underlying system that the data are mostly read-only. The other extreme of the expected

behavior can be annotated by adding the stereotype <<UpdateEntity>> telling the code generator to optionally add database parameter adjustments for extensive logging and locking.

• Implicit Hints: Implicit hints are derived by the generator from the specified structure and behavior and cannot be added by the application designer. For example, every association between two objects holds a tagged value @client.association.displaytype telling the code generator whether the association should be displayed as a set of check boxes or using a tabular list. By indicating the "check box"-style, the designer implicitly denotes that the associated table will contain only a few objects. This information, can be used, for example, to exploit object-relational functionality of the underlying database system and create a schema holding the associated objects with a nested table.

Hints therefore play a general role in enabling cross-layer optimization based on the central specification. The examples given above are supposed to illustrate the power of model hints, of which GignoMDA supports a large variety. Furthermore, we are able to derive different optimization strategies for different architectures from the hints in the architecture-independent UML model.

5. DEMONSTRATION DETAILS

Our prototypical implementation, which we would like to present at VLDB, is based on the AndroMDA Framework [1]. On the modeling side, as mentioned above, the approach proposes an extension of the UML design methodology via a UML profile to specify persistence aspects, security, business logic and potential user interactions. On the code generation side, the prototype extends the AndroMDA framework by adding additional MDA cartridges and extending other already existing modules to consider the additional semantics specified in the UML model. Figure 1 illustrates our entire approach.

As target platform for the presentation layer, GignoMDA currently supports the Eclipse-RCP platform [6] using the dynamic component model for plug-ins, update management, menu and preferences management. On the middle tier, annotated business objects are represented as sessionand entity beans. In order to capture the special adjustments required to reflect the semantics of implicit and explicit hints, we are currently restricting the use of database systems to MySQL, PostgreSQL, Microsoft SQL Server and Oracle 10 Xe.

The demo at VLDB comprises an in-depth explanation of all necessary concepts demonstrating the GignoMDA prototype. Within our demonstration, we will show how the different types of annotations (stereotypes, activity graphs, use models, etc.) in the UML model are used to build a fully functional three-tier database application regarding data maintenance and retrieval activities. We will show how to model and how to generate applications on the fly. For this purpose, we will prepare a set of database applications from various fields, like data warehouses or management of biological data to show the applicability of our approach for a large variety of applications. These examples will have a different granularity of complexity to show that we are able to model database applications with low as well as with high complexity. In addition to the prepared examples, we will also model new specific database applications with visitors of VLDB. Moreover, those interested in the demonstration will see how changes in the model affect the resulting code. Furthermore, we will describe the optimization hints in very detail and present their utilization. Model changes in that context may comprise modifications of the database scheme and changes in the set of model hints.

6. CONCLUSION

In this paper, we have presented our GignoMDA Project that aims at the enrichment of the automatic generation of complex multi-layer database applications through the consideration of non-functional properties. In the near future, building large applications will definitely be based on an extensive portion of generated code. Furthermore, efficient implementations require a global view on the general problem ranging from the presentation layer down to the persistence layer and database optimization layer. In summary, we see GignoMDA as a first step towards a new application development paradigm where several implicit and explicit optimization tasks are automatically considered: Just model and click the "Generate"-button.

To realize this vision, further research activities in the software as well as the database direction are necessary. In near future, we want to enrich the functionality of GignoMDA to software and database evolution aspects, so that our GignoMDA approach can be used for the whole software development process. In those activity, we will also investigate how to model the such evolutions. Another point of interest is, how more complex OCL constraints can be used. The advantage of the usage of OCL contraints is their domain independent character and they are not limited to a specific profile.

7. REFERENCES

- [1] AndroMDA. http://www.andromda.org.
- [2] Eclipse RCP framework. http://www.eclipse.org/rcp.
- [3] GignoMDA. http://www.gigno.de.vu/.
- [4] Anneke Kleppe, Jos Warmer, and Wim Bast. MDA Explained. The Model Driven Architecture: Practice and Promise. Addison-Wesley, 2003.
- [5] OCL 2.0 Spezifikation. http://www.omg.org/docs/ptc/03-10-14.pdf.
- [6] Eclipse technology overview. http://www.eclipse.org/whitepapers/eclipseoverview.pdf.
- [7] Dave Thomas and Brian M. Barry. Model driven development: the case for domain oriented programming. In OOPSLA '03: Companion of the 18th annual ACM SIGPLAN conference on Object-oriented programming, systems, languages, and applications, pages 2–7, New York, NY, USA, 2003. ACM Press.